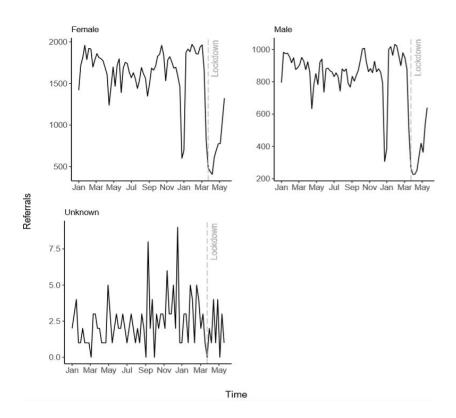
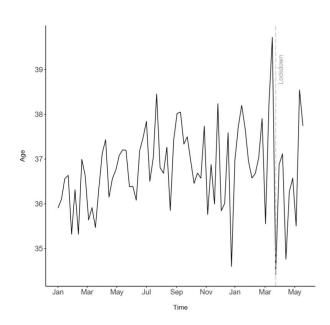
SUPPLEMENTARY MATERIALS

Supplementary Material B – Referrals by sociodemographic characteristics

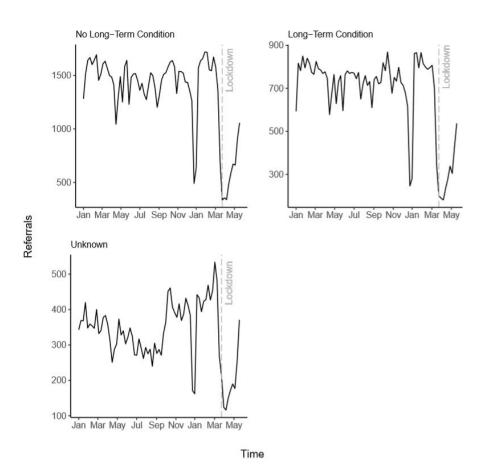
Supplementary Figure 1. Average weekly referrals by gender from 1st January 2019 to 24^{th} May



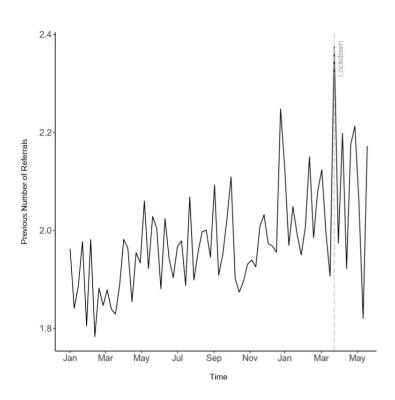
Supplementary Figure 2. Average weekly age of referrals from 1st January 2019 to 24^{th} May



Supplementary Figure 3. Total weekly referrals by long-term condition status from 1st January 2019 to $24^{\rm th}$ May



Supplementary Figure 4. Weekly average number of previous referrals for referrals from 1st January 2019 to $24^{\rm th}$ May



Supplementary Figure 5. Weekly average Index of Multiple Deprivation for referrals from 1st January 2019 to $24^{\rm th}$ May

