PREVIEW

General information

Study ID



Title

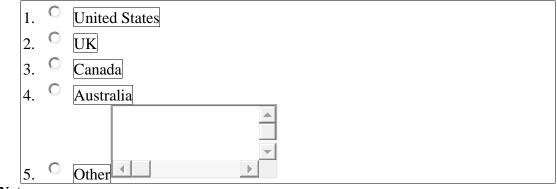
Title of paper / abstract / report that data are extracted from



Lead author contact details



Country in which the study conducted




Notes



Characteristics of included studies

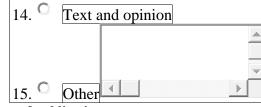
Methods

Aim of study



Study design

- 1. C Randomised controlled trial
- 2. Non-randomised experimental study
- 3. Cohort study
- 4. \bigcirc Cross sectional study
- 5. Case control study
- 6. Systematic review
- 7. O Qualitative research
- 8. Prevalence study
- 9. Case series
- 10. Case report
- 11. Diagnostic test accuracy study
- 12. ^O Clinical prediction rule
- 13. C Economic evaluation




Date of publication



Dates of study

- 1. Acute (3-5/2020)
- 2. Sub-acute (5-10/2020)
- 3. \square Prolonged phase of the pandemic

Study funding sources



Possible conflicts of interest for study authors



Possible conflicts of interest for study authors





Participants

| <u> </u> |
|----------|
| ▼ ► |

Population description

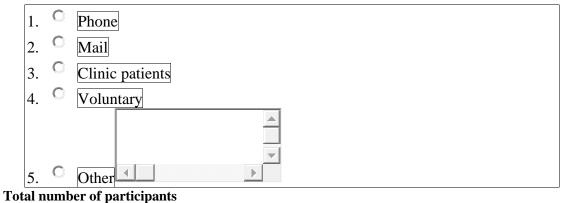
Inclusion criteria

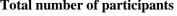
| • |
|---|


Exclusion criteria

| <u> </u> |
|----------|
| |

Method of recruitment of participants







Pre-pandemic cohort

| 1. | 0 | Yes |
|----|---|-----|
| | ~ | |

2. ^O No

If yes: Same cohort reassessed?

| 1. | 0 | Yes |
|----|---|-----|
| 2. | 0 | No |

2. ♥ No Control group

- $\begin{array}{c} 1. \\ 2. \end{array} \begin{array}{c} 0 \\ \hline No \end{array}$
- Number of control participants

| | _ |
|-------------------|----------|
| | |
| | <u> </u> |
| | |
| Percent of female | S |
| | |



Fibromyalgia

How Fibromyalgia diagnosis was done



Questionnaires

| 1. | SSS |
|----|-------|
| 2. | FIQ |
| 3. | WPI |
| 4. | Other |

 4.
 Utner

 Other: name other questionnaires used



Baseline Population Characteristics

| | Intervention 1 | Intervention 2 | Overall |
|---------------------|-------------------|-------------------|---------|
| Characteristic 1 | | | |
| Characteristic 2 | | | |
| Characteristic 3 | | | |
| Characteristic 4 | | | |

Intervention and Comparisons

| | Intervention 1 | Intervention 2 |
|------------------|----------------|----------------|
| Characteristic 1 | | |
| Characteristic 2 | | |
| Characteristic 3 | | |
| Characteristic 4 | | |

Outcome table (Acute period of pandemic)

| | Mean | SD |
|----------------|------|----|
| Intervention 1 | | |
| Intervention 2 | | |

Intervention 2 Outcome table (Prolonged period of pandemic)

| | Mean | SD |
|----------------|------|----|
| Intervention 1 | | |
| Intervention 2 | | |
| | 1 | |

| ▼ ▶ |
|--------|