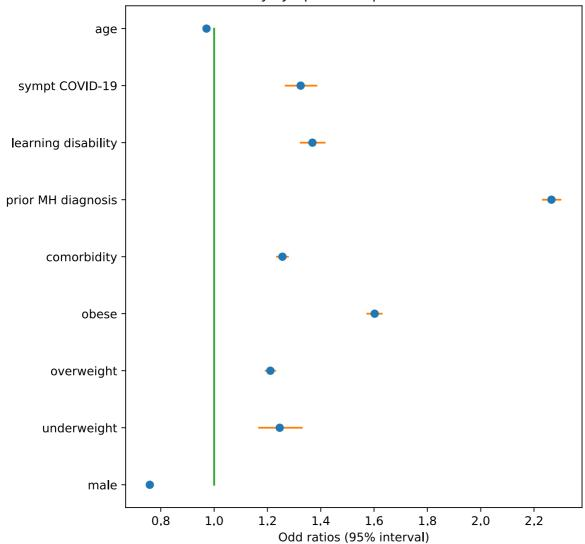
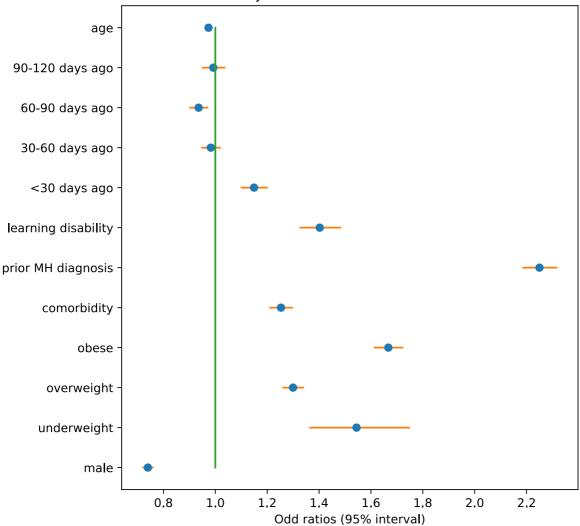
## Has anxiety or depression symptoms only symptomatic positive cases

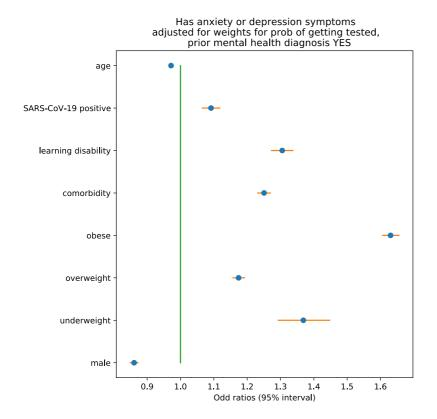


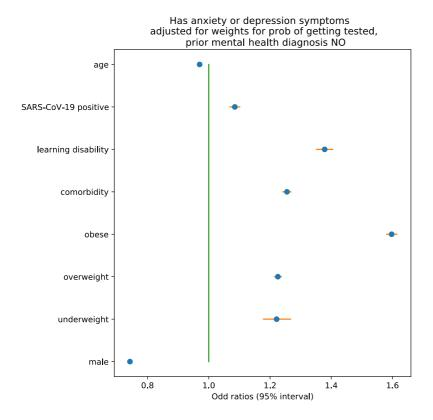
**Supplementary Figure 1**: Association between age, BMI, male sex, comorbidities, a previous diagnosis of a mental health (MH) condition, learning disabilities, a positive SARS-CoV-2 test result (PCR and lateral flow), and the odds ratio of anxiety/depression symptoms suggested by the results of the mental health survey. Only symptomatic cases were considered in this sensitivity analysis.

Has anxiety or depression symptoms adjusted for weights for prob of getting tested, adjusted for time since infection

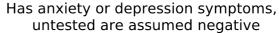


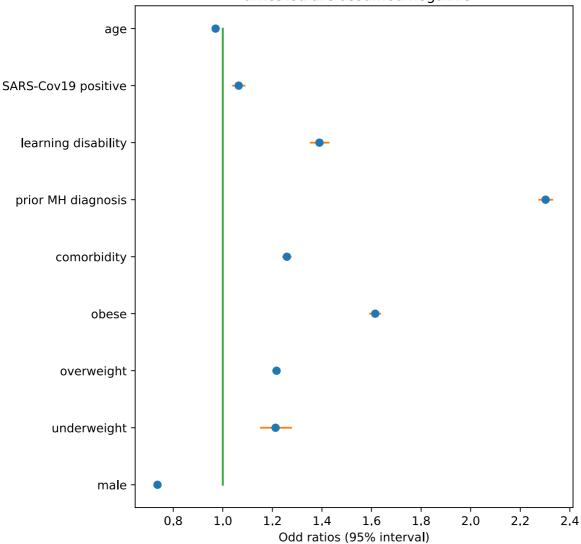
**Supplementary Figure 2**: Association between age, BMI, male sex, comorbidities, a previous diagnosis of a mental health (MH) condition, learning disabilities, time since infection occured, and the odds ratio of anxiety/depression symptoms suggested by the results of the mental health survey. This sensitivity analysis was performed on users with a positive SARS-CoV-2 test result (PCR and lateral flow) only.





**Supplementary Figure 3**: Association between age, BMI, male sex, comorbidities, learning disabilities, a positive SARS-CoV-2 test result (PCR and lateral flow), and the odds ratio of anxiety/depression symptoms suggested by the results of the mental health survey stratified by prior mental health condition.





**Supplementary Figure 4**: Association between age, BMI, male sex, comorbidities, a previous diagnosis of a mental health (MH) condition, learning disabilities, a positive SARS-CoV-2 test result (PCR and lateral flow), and the odds ratio of anxiety/depression symptoms suggested by the results of the mental health survey. Untested cases were assumed negative test results in this sensitivity analysis.