Clinical investigations to evaluate high-risk orthopaedic devices: systematic review of the peer-reviewed medical literature

Anne Lübbeke^{1,2}, Christophe Combescure³, Christophe Barea¹, Amanda Inez Gonzalez¹, Keith Tucker⁴, Per Kjærsgaard-Andersen⁵, Tom Melvin⁶, Alan G Fraser⁷, Rob Nelissen⁸, James A Smith^{9,10}

- 1. Division of Orthopaedic Surgery and Traumatology, Geneva University Hospitals and University of Geneva, Switzerland
- 2. Botnar Research Centre, Nuffield Department of Orthopaedics, Rheumatology and Musculoskeletal Sciences, University of Oxford, UK
- 3. Division of Clinical Epidemiology, Geneva University Hospitals and University of Geneva, Switzerland
- 4. Chair Orthopaedic Data Evaluation Panel, UK
- 5. Center for Adult Hip and Knee Reconstruction, Department of Orthopaedics, South Danish University, Vejle Hospital, Denmark
- 6. School of Medicine, Trinity College Dublin, Ireland
- 7. Department of Cardiology, University Hospital of Wales, Cardiff, U.K.
- 8. Department of Orthopaedics, Leiden University Medical Center, Leiden, The Netherlands
- 9. Centre for Statistics in Medicine, Nuffield Department of Orthopaedics, Rheumatology and Musculoskeletal Sciences, University of Oxford, UK
- 10. National Institute for Health Research Oxford Biomedical Research Centre, John Radcliffe Hospital, Oxford, UK

Corresponding authors anne.lubbekewolff@hcuge.ch james.smith2@ndorms.ox.ac.uk

Abstract

Purpose: The objective of this systematic review was to give an overview of clinical investigations regarding hip and knee arthroplasty implants published in peer-reviewed scientific medical journals before entry into force of the EU Medical Device Regulation in May 2021.

Methods: We systematically reviewed the medical literature for a random selection of hip and knee implants, to identify all peer-reviewed clinical investigations published within 10years before and up to 20years after regulatory approval. We report study characteristics, methodologies, outcomes, measures to prevent bias, and timing of clinical investigations, of 30 current implants. The review process was conducted according to the Preferred Reporting Items for Systematic Reviews and Meta-Analyses (PRISMA) guidelines. Results: We identified 2912 publications and finally included 151 papers published between 1995 and 2021 (63 on hip stems, 34 on hip cups, 54 on knee systems). We identified no clinical studies published before CE-marking for any selected device, and no studies even up to 20 years after CE-marking in one quarter of devices. There were very few randomized controlled trials, and registry-based studies generally had larger sample sizes and better methodology.

Conclusions: The peer-reviewed literature alone is insufficient as source of clinical investigations of these high-risk devices intended for life-long use. A more systematic, efficient and faster way to evaluating safety and performance is necessary. Using a phased introduction approach, nesting comparative studies of observational and experimental design in existing registries, increasing use of benefit measures, and accelerating surrogate outcomes research, will help to minimise risks and maximise benefits.

Funding

This study was supported by a Horizon 2020 grant from the European Union (project number 965246).

Declaration of interest

AL declares no conflicts of interest. AL is the current president elect of the International Society of Arthroplasty Registries (ISAR).

CC declares no conflict of interest that could be perceived as prejudicing the impartiality of the research reported.

CB declares no conflict of interest that could be perceived as prejudicing the impartiality of the research reported.

AIG declares no conflict of interest that could be perceived as prejudicing the impartiality of the research reported.

KT declares no conflict of interest that could be perceived as prejudicing the impartiality of the research reported.

PKA declares no conflict of interest that could be perceived as prejudicing the impartiality of the research reported.

AGF declares no conflict of interest that could be perceived as prejudicing the impartiality of the research reported.

TM declares no Competing Financial Interests and declares the following Non-Financial Interest: he is an unpaid advisory board member of Pumpinheart Ltd.; previously a senior medical officer in medical devices at the Health Products Regulatory Authority, Ireland; previous co-chair of the Clinical Investigation and Evaluation Working Group of the European Commission.

RN declares no conflict of interest that could be perceived as prejudicing the impartiality of the research reported.

JAS became a consultant and subsequently employee of Alvea LLC beginning in January 2022.

Introduction

Little is known about the clinical evidence used to establish the safety and performance of medical devices before and after market access in Europe. Unlike medicines in Europe and in the USA, and medical devices that are subject to pre-market authorisation in the USA, there has been no requirement for summaries of clinical evidence to be made publicly available. Under the Medical Device Directive 93/42/EEC (MDD) system, which is still the legal basis for the marketing of the vast majority of medical devices today, it is not possible to identify the clinical evidence supporting device CE-marking (Conformité Européene) as this is considered to be commercially confidential (Article 20 of the MDD). This might be the reason for the very few detailed analyses on evidence for medical device being published.

The Medical Device Regulation ((EU) 2017/745) is changing the requirements for certification (CE-marking) of implantable medical devices in Europe. The MDR will increase transparency of the clinical investigations supporting device CE-marking, by requiring the publication of clinical investigation reports (MDR, Article 77), and it may increase the clinical evidence requirements for some devices. For example, a clinical investigation is required for Class III devices, unless the use of existing clinical data is sufficiently justified. The MDR has also introduced restrictions with respect to the use of data from equivalent devices for the purpose of market entry, with a contract required between manufacturers for high-risk devices (MDR Article 61(5)).

The peer-reviewed medical literature is an established major source of clinical evidence regarding medical devices¹. In orthopaedic surgery, information derived from the published literature is complemented by annual reports from registries, which monitor real-world safety and performance of implants at national or regional level over the long-term². EU regulatory and health technology assessment bodies have recognized the importance of high-quality registries and wish to optimise their use to generate evidence to support decision-making in clinical practice³.

The European Commission has funded the Coordinating Research and Evidence for Medical Devices (CORE-MD) consortium to review and recommend methodologies for the improved clinical investigation and evaluation of high-risk medical devices⁴. An important component for recommending how devices should be evaluated in future is understanding how they have been assessed as well as addressing strengths and limitations of previous evaluation approaches. The aim of the current project is to review the evidence for high-risk orthopaedic devices; the quality and validity of registries are covered elsewhere by the CORE-MD consortium⁵.

Despite changes to the clinical evidence requirements for medical devices under the MDR, a systematic review of studies supporting CE-marking under the MDD is useful for several reasons. Firstly, it will provide better understanding of the availability of published evidence for clinicians and healthcare systems. Secondly, it will provide a useful baseline against which to evaluate the impact of the MDR on clinical investigations and the evidence available in future. Thirdly, it will allow comparison to evidence available for devices in other regulatory environments, which in our project refers specifically to those devices, which have received US FDA market clearance or approval (hereafter clearance).

The objective of this systematic review was to give an overview of clinical investigations regarding hip and knee arthroplasty published in peer-reviewed scientific medical journals, with a focus on methodology and clinically relevant outcomes, before and after regulatory approval (CE-marking).

Methods

We selected for inclusion a total of 30 hip and knee devices used for primary hip or knee replacement. For each device, we attempted to discover the date of first CE-marking, and we conducted a systematic literature search to identify all published literature available 10 years before and 20 years after introduction of these implants. We identified studies assessing patients who would receive the hip or knee implant under its typical intended use, and we described evidence reported in the studies.

The systematic review is reported according to the relevant items of the Preferred Reporting Items for Systematic Reviews and Meta-Analyses (PRISMA)⁶ statement, and it was registered on the open science framework (<u>https://osf.io/6gmyx</u>).

Selection of devices (implants) for inclusion in the review

This review aimed to assess a representative sample of CE-marked medical devices. Since a complete list is not available, two sources were used: the Orthopaedic Data Evaluation Panel (ODEP, <u>https://www.odep.org.uk/</u>, accessed 8th June 2021), and European national registries. Consultation with CORE-MD members including regulatory agencies identified ODEP as having one of the most complete lists of hip and knee implants available on the European market. National registries from Denmark, Finland, Germany, Netherlands, Norway, Sweden, Switzerland and the UK were also searched. Merging these two sources, we obtained lists of hip cups (n=138), hip stems (n=165) and knee (n=97) implants. From that pool of CE-marked implants, ten devices were then randomly selected from each of the three lists.

The unit of analysis used was determined for the hip by the implant name and the type of fixation (i.e. cemented or cementless), and for the knee by the implant name and the type of stability, in accordance with ISAR Benchmarking recommendations⁷.

CE-marking and FDA clearance dates

We identified CE-marking dates by asking ODEP, to which manufacturers often provide them. If unsuccessful, we then searched the internet for press releases, manufacturers' brochures, or mentions in academic papers that stated the date or that indicated the approximate date.

We searched for the selected medical devices in the FDA medical device databases to establish whether they had FDA clearance and, if so, to record the date of clearance (https://www.accessdata.fda.gov/scripts/cdrh/cfdocs/search/default.cfm).

Search strategy

For the published literature, we searched Embase through Ovid, PubMed, and Web of Science. All Web of Science core collection editions, apart from Conference Proceedings Citation Index – Science (CPCI-S)--1990-present and Conference Proceedings Citation Index –

Social Science & Humanities (CPCI-SSH)--1990-present, were searched. We used the general structure of "Device name" AND "Hip" [or "Knee"] AND "Humans" for all searches. Search results were combined and automatically de-duplicated in Endnote web, and one author (JAS) manually de-duplicated the results before screening for inclusion and exclusion was done. Full details of searches are provided in Appendix II. Searches were limited to 10 years before the CE-marking date and 20 years afterwards. References of relevant systematic reviews were reviewed to identify additional clinical investigations.

Inclusion and exclusion criteria

We included studies that reported clinical investigations (defined by MDR Article 2(45)) of the devices of interest. We operationalized "undertaken to assess the safety or performance of a device" as: i) the study specifically aimed to assess the device in question using at least one of the safety and performance outcomes of interest (defined below) in the context of usual use of the device; and ii) the outcomes were presented by device. Studies that tested something other than the device were excluded (for example, testing of different wound dressings in two groups which both received the implant of interest).

We included case reports and series, case-control studies, registry-based cohorts, cohort studies, and randomised controlled trials.

The outcomes of interest were:

- All-cause revision, assessed at a specific time point (a count of events without any information about when those events occurred would not be included)
- Assessment of implant migration or periprosthetic osteolysis (recognized surrogate markers for implant failure)
- Assessment of the patient-reported outcomes (PROs)
- Frequency of postoperative orthopaedic complications relevant to arthroplasty (if these were defined as a distinct outcome in the study)

We only included studies describing the results of the selected implants in the context of primary total joint replacement. Studies describing results in the context of revision surgery, after hip fracture only, or in any other unusual subpopulation or in cadavers, and conference abstracts, were excluded.

If more than one paper described the findings of a study then the most comprehensively reported paper was included to avoid duplicate data. Studies written in a language spoken by one of the investigators (English, French, German) were included.

Data collection and management

Details are provided in Appendix III. We collected information such as CE-mark date, manufacturer, and FDA clearance date, in Microsoft Excel. Data extracted from published literature were documented in a database created for this project in REDCap. Two reviewers (AL and JAS) screened all records, and two reviewers (hip stems and knees: AL and JAS; hip cups: AL and AIG) extracted all data in duplicate, and discussed and consolidated any differences, with the exception of non-English language studies, which were only extracted by the reviewer (AL) who spoke that language.

Analysis

Characteristics of clinical investigations in the published literature were described in terms of study location, year, study design, methodology and outcomes. We intended to describe investigations performed before and after CE-mark dates separately, but no investigations before CE-marking were identified. We considered studies published up to 2 years after the date of CE-marking or FDA clearance to have been performed pre-CE mark or FDA clearance. Where information was available, we compared studies available pre- and post-FDA clearance.

Results

Through the literature search, 2901 peer-reviewed publications were identified, and 11 additional papers were found via their references. After de-duplication, in most cases using the full-text, we finally included 151 published between 1995 and 2021, of which 63 were for the 10 hip stems, 34 for the 10 hip cups, and 54 for the 10 knee systems (Appendix I). Table 1 summarises the number of studies identified and included at each stage of the systematic review.

Information on the CE-mark year was found for 28 of the 30 implants (Table 2 and Appendix IV). For those 28, all publications dated after their CE mark (median 9 years later, range 3-13 years). No peer-reviewed publication was found for eight implants (27%), of which one was a hip stem, four were hip cups, and three were knee systems.

Study characteristics, methodology and outcomes overall and by device group

The majority of studies had been conducted in Europe (64%), (Table 3). This proportion was similar for hip stems, cups and knee systems. On average there were 5 publications (range 0-19) per implant within the period up to 20 years after the CE mark year. The median time between inclusion of the first patient into a study and publication of the results was 10 years (range 2-22 years).

The FDA had approved 16 of the 30 randomly selected implants for use in the US (Appendix IV). Overall, devices had been approved by CE-marking earlier in the EU, at a median interval before approval by the FDA in the USA of 4.6 years (range -1 year to + 17.8 years). In 6 cases regulatory approval was obtained around the same year (within a period of 1 year). On average, the first publication for those hip and knee devices appeared 5 years after approval by the FDA (median interval 5.0 years, range 8 years before to 10 years afterwards).

The median duration of follow-up in the selected studies was 4.6 years, ranging from 0.1 to 17.8 years, and the mean duration was 5.2 years (SD \pm 3.7). Median follow-up was 1.7 years longer in studies evaluating hip prostheses compared to knee implants (Mann-Whitney U test p=0.033). More than half of the hip studies (56% of cup and 52% of stem studies) reported follow-up times between 5 and 17 years, while 37% of the knee studies reported follow-up times between 5 and 13 years (Figure 1 and Table 3).

The median number of implants evaluated in a study (counting only the selected implant, not its comparators) was 139, ranging from 1 to 27,193. Forty-four percent of studies included a comparator group, which was more common for knee than for hip implant studies (59% vs. 35%, Pearson chi-square p=0.004). Regarding study design, the majority were cohort studies (72%), which were mostly retrospective and conducted in one or more academic institutions/hospitals. Adjustment for baseline imbalances in prognostic factors was performed in 26% of studies. Cohort studies based on prospectively collected national or regional registry data made up 13% of the studies. Randomized controlled trials (RCT) constituted 9%. In 6 of the 14 RCTs (43%) blinding of the assessor or the patient was indicated. Knee arthroplasty tended to be more frequently assessed by registry-based cohort studies and RCTs, than were hip arthroplasty devices (Fisher's exact test p=0.085 and Pearson chi-square p=0.08, respectively; Table 3).

The mean age of subjects (in all studies taken together) was 63 years (range 24-88 years). Women represented 55%, and in 80% of the participants the diagnosis was primary osteoarthritis (OA). Demographics differed between hip and knee arthroplasty patients (Table 4).

Complete information on the devices used – including cup-stem combination, fixation of the combination, and bearing surface, for the hip; and stability, mobility, fixation, and patella resurfacing, for the knee – was found in 32% of the publications. Information was incomplete in 52%, and no information other than the device name was reported in 16%.

The most frequently reported outcome was all-cause revision (74% of studies), followed by orthopaedic complications (73%), and by imaging results (72%) (Table 5). Complications recorded were prosthetic joint infection, dislocation, or periprosthetic fracture, or else a thromboembolic event or myocardial infarction. Occurrence of these complications overall and by device group is detailed in Table 5. Patient-reported outcomes were assessed in 36% of the studies. There were fewer imaging results reported in knee as compared to hip (stem and cup combined) studies (56% vs. 80%, Pearson chi-square p=0.001), and more functional outcomes in knee studies (59% vs. 2%, Pearson chi-square p<0.001).

A safety concern or an inferior result as compared to another group on one of the outcomes was clearly expressed in 5%, and a potential concern in another 7% of the studies (Table 5). In hip arthroplasty studies it was most frequently based on imaging results (especially radiographs), whereas in knee arthroplasty it was based mostly on revision rates and PROs.

Study methodology and outcomes by device name

There were large variations between implants in sample size, follow-up period, study methodology, and outcomes, for the published studies (Table 6). For 10 of the 30 implants we found no comparative study, and for 12 no prospective study. For 11 implants, no study reporting on PROs was found. Comparative PRO information was published for 12 implants (40%). Information on revision rates was missing for the 8 implants with no post-market publication. Comparative revision rates including reporting of cumulative failure or survival and 95% CIs were available for 11 implants (37%).

Comparison of study methodology and outcomes in registry-based studies vs not

There were large differences in sample size, reported methodology and outcomes, between cohort studies that were based in registries and those that were not (Figure 2). The median numbers of prostheses were 3341 and 149, respectively, and median numbers of revision events were 102 and 3. Studies based in registries more often were prospective, had a comparison group, had more precise reporting of all-cause revision reporting, and more often adjusted analyses. The variety of outcomes assessed was lower in registry-based than in other types of studies.

Trends in study methodology and outcomes

Temporal trends in selected characteristics and outcomes are shown in Figures 3 and 4, combining data from hip and knee arthroplasty studies. There was an increase in comparative, prospective, and registry-based RCTs and radiostereometric analysis (RSA) studies, in particular between the first period (1995-2003) and the second period (2004-2012). The largest increase was in the reporting of PROs, from 0 in the first to 46% in the third period (2013-2021). There was a substantial decrease (from 94% to 64%) in the reporting of radiographic results.

Discussion

This systematic review reports study characteristics, methodologies, outcomes, and timing of clinical investigations in relationship to the CE-marking of high-risk medical devices in orthopaedics (hip and knee implants) before entry into force of the EU MDR in May 2021. We identified no clinical studies published before CE-marking for any selected device and no studies, even up to 20 years after CE marking, in one quarter of devices. There were very few randomized controlled trials, and registry-based studies generally had larger sample sizes and better methodology.

Previous systematic reviews of hip and knee arthroplasty implants largely corroborate our findings. The lack of evidence in 27% of the hip and knee implants in our review is very similar to the proportions reported in publications from the UK (24%), Norway (30%), and Catalonia (23%)⁸⁻¹⁰. The absence of clinical studies published before CE-marking reflects the regulatory situation under the former MDD (93/42/EEC) and confirms literature focusing on medical devices in general¹¹⁻¹². Our finding that RCTs were done to assess only 9% of these hip and knee implants, is identical to results from an evaluation of evidence available for implants used in Norway between 1996 and 2000⁹ and to the review of levels of evidence of studies published in major orthopedic journals¹³. The observed absolute and proportional increases in reporting of PROs in our study are in accordance with Siljander et al.¹⁴ who found an increase from 21% in 2004 to 48% in 2016 in arthroplasty publications in four major orthopedic journals.

Lack of premarket evidence

The lack of evidence published before CE-marking that was observed in this review is consistent with other studies¹². Several calls have been made for more evidence to be available before regulatory approval, and particularly for high-risk devices for which alternatives are available, higher evidence requirements would inform better clinical

decisions. Limited pre-market evidence might sometimes be acceptable, if complemented by appropriate post-market studies for similar devices, but that should not be commonplace as in the past. For several devices, however, we found neither pre- nor post-market published studies. Considering the high revision rates of some devices, a phased introduction of new implants is paramount to assure optimal safety¹⁵.

Post-market evidence and its adequacy

Post-market clinical follow-up (PMCF) studies must resolve questions that are unanswered at the time of regulatory approval, regarding clinical benefit throughout the expected lifetime of a device, its safety under widespread use, the generalisability of pre-market findings, and the continuing acceptability of its benefit-risk ratio. Under the MDR, post-market surveillance is expected to be proactive and continuous, with clinically meaningful comparator(s) and clinically relevant endpoints (risks and benefits). The evidence identified in this review would often not have met those expectations. For 27% of implants we found no published postmarket evidence. Comparative studies reporting on PROs were missing for 60% of the implants, and comparative studies reporting cumulative failures or survival rates (with 95%CI) were missing for about two-thirds of the implants.

Of the outcomes included in our review, all-cause revision is the main performance indicator (and risk) of hip and knee arthroplasty, in published PMCF studies. Unless a study was nested in a registry (which was the case in 13% of those in our review) the number of revisions in the evaluated publications was generally low. A challenge with revision as a clinically relevant outcome is that the evaluation of implant longevity requires at least 5 years of follow-up, followed by re-evaluations at regular intervals¹⁶. This explains the long follow-up times of about half of the studies in this review.

To reduce the duration of follow-up needed before a new implant can be marketed, an alternative clinically meaningful endpoint should be used in early clinical evaluations. Recognized surrogate outcomes that predict the effect of a therapeutic intervention for long-term implant failure are based on imaging, using RSA, Einzel-Bild-Röntgen-Analyse (EBRA), or another similar validated radiographic analysis of implant migration¹⁷⁻¹⁸. A majority of the reviewed hip studies (>85%) and two-thirds of the knee studies reported either radiographic or RSA results. This confirms that there is an important role for academic institutions to evaluate new implants compared to a standard legacy device, before their market approval. Studies to estimate the risk of revision will assess implant migration and osteolysis on radiographs, and other surrogate markers.

Recognized measures of benefit include patient-reported outcomes, which were assessed in half of the more recent studies selected for this review. Another way of measuring benefit is clinician-reported scores, which most of the earlier studies reported. Collection of PROs was more frequent in non-registry-based than in registry-based studies, but collection of PROs in registries has greatly increased over the past decade. Currently, 16 out of 25 arthroplasty registries worldwide record PROs¹⁹.

"Traditional" (non-registry-based) follow-up studies alone are unable to document either clinical benefit throughout the expected lifetime of an implant, or its safety under widespread use, because those tasks require much larger sample sizes, more comparators, longer follow-

up, and real-world results. Registries or large observational population-based cohorts are better because they generate high-quality post-market clinical evidence for legacy and new devices faster and more efficiently^{2,20-23}. They are now recognized by regulators as a preferred source and platform for post-market surveillance and clinical studies²⁴. Randomized trials using highly accurate methodology such as implant migration analysis in small studies of up to 50 patients per group, and observational studies including large numbers of patients, should both be nested within registries²⁵⁻²⁶. These studies should be independent, transparent and of high quality²⁷. This will require more resources for registries or alternative funding schemes.

Limitations

There are several limitations of this study. Firstly, we focused on the peer-reviewed medical literature as the source of information about clinical investigations of 30 selected hip and knee implants. There are other publicly available sources, such as annual registry reports, so our findings likely under-represent the total available evidence for the studied implants. Secondly, we limited the outcomes that were included, so the identified papers do not necessarily represent all those investigating a given implant. Thirdly, we constructed and sampled from a list of medical devices that is unlikely to be exhaustive, because there is no list of CE-marked devices currently available. This means that the reported averages in our study refer to the random sample of our list of hip cups, stems and knee implants, but not to all CE-marked hip and knee implants, or to other devices such as shoulders. The sources that we used to identify devices (ODEP and registries) preferentially include those that are used in practice, and we would expect such devices generally to have more evidence available for them than is available for those that are used less often. If so, then the included sample may have had more evidence available than would be found for a sample of all CE-marked devices.

Conclusions

There is a common perception that more clinical evidence is needed for high-risk medical devices before they are approved for implantation into patients within the EU. One of the goals of the new EU regulation is to achieve that, and one of the objectives of the CORE-MD project is to identify if that will require more clinical studies, better designed clinical trials, better use of real-world data from high-quality registries, and/or more transparency of the results of clinical investigations. Our systematic review suggests that all those measures will be required.

Publication on the EUDAMED portal of a Summary of Safety and Clinical Performance (SSCP) for each new high-risk device will make clinical evidence available at the time that it is approved, instead of many years later when the first paper appears. Since the peer-reviewed literature provides insufficient evidence from clinical investigations of high-risk devices, a more systematic, efficient and faster approach to evaluating safety and performance is necessary. Performing randomized studies in small groups of patients using imaging should detect badly or underperforming orthopaedic implants, before CE-marking. After market approval, nesting studies of observational and experimental design within existing registries or cohorts, increasing the use of benefit measures, and accelerating surrogate outcomes research, would optimize an implant's benefit-risk ratio.

Acknowledgements

We are grateful for review and input to the study protocol from CORE-MD consortium members, in particular: Stephan Windecker, André Frenk, Gearoid McGauran, and Perla J. Marang-van de Mheen. We would like to thank Olga Taylor from ODEP for her assistance.

References

1. MDCG 2020-6. Regulation (EU) 2017/745: Clinical evidence needed for medical devices previously CE marked under Directives 93/42/EEC or 90/385/EEC. A guide for manufacturers and notified bodies. April 2020.

2. Lübbeke A, Silman AJ, Prieto-Alhambra D, Adler AI, Barea C, Carr AJ. The role of national registries in improving patient safety for hip and knee replacements. BMC Musculoskelet Disord. 2017;18:414.

3. https://www.ema.europa.eu/en/documents/work-programme/european-collaborationbetween-regulators-health-technology-assessment-bodies-joint-work-plan-2021_en.pdf.

4. Fraser A, Nelissen R, Kjaersgaard-Andersen P, Szymanski P, Melvin T, Piscoi P, CORE-MD investigators (see Appendix). Improved clinical investigation and evaluation of high-risk medical devices: the rationale and objectives of CORE-MD (Coordinating Research and Evidence for Medical Devices). EFORT Open Rev. 2021;6(10):839-849.

5. Hoogervorst LA, Geurkink TH, Lübbeke A, Buccheri S, Schoones JW, Torre M, Laricchiuta P, Piscoi P, Pedersen AB, Gale CP, Smith JA, Maggioni AP, James S, Fraser AG, Nelissen RGHH, Marang-van de Mheen PJ. Quality and reliability of clinical registries for the regulatory evaluation of medical device safety and performance across the implant lifecycle: a systematic review of European cardiovascular and orthopaedic registries. Manuscript under review.

6. Page MJ, McKenzie JE, Bossuyt PM, Boutron I, Hoffmann TC, Mulrow CD, Shamseer L, Tetzlaff JM, Akl EA, Brennan SE, Chou R, Glanville J, Grimshaw JM, Hróbjartsson A, Lalu MM, Li T, Loder EW, Mayo-Wilson E, McDonald S, McGuinness LA, Stewart LA, Thomas J, Tricco AC, Welch VA, Whiting P, Moher D. The PRISMA 2020 statement: An updated guideline for reporting systematic reviews.

7. International Society of Arthroplasty Registries (ISAR). International Prosthesis Benchmarking Working Group guidance document. May 2018. https://www.isarhome.org/publications, accessed 19 May 2021.

8. Kynaston-Pearson F, Ashmore AM, Malak TT, Rombachl, Taylor A, Beard D, Arden NK, Price A, Prieto-Alhambra D, Judge A, Carr AJ, Glyn-Jones S. Primary hip replacement prostheses and their evidence base: systematic review of literature. BMJ 2013;347:f6956.

9. Aamodt A, Nordsletten L, Havelin L, Indrekvam K, Utvåg SE, Sundberg KH. Documentation of hip prostheses used in Norway. A critical review of the literature from 1996–2000. Acta Orthopaedica Scandinavica. 2004;75:663-676.

10. Chaverri-Fierro D, Lobo-Escolar L, Espallargues M, Martínez-Cruz O, Domingo I, Pons-Cabrafiga M. Primary total hip arthroplasty in Catalonia: What is the clinical evidence that supports our prosthesis? Rev Esp Cir Ortop Traumatol. 2017;61:139-145.

11. Naci H, Salcher-Konrad M, Kesselheim AS, Wieseler B, Rochaix L, Redberg RF, Salanti G, Jackson E, Garner S, Stroup TS, Cipriani A. Generating comparative evidence on new drugs and devices before approval. Lancet. 2020;395:986-997.

12. Hulstaert F, Neyt M, Vinck I, Stordeur S, Huić M, Sauerland S, Kuijpers MR, Abrishami P, Vondeling H, Flamion B, Garattini S, Pavlovic M, van Brabandt H. Pre-market clinical evaluations of innovative high-risk medical devices in Europe. Int J Technol Assess Health Care. 2012;28:278-284.

13. Cunningham BP, Harmsen S, Kweon C, Patterson J, Waldrop R, McLaren A, McLemore R. Have levels of evidence improved the quality of orthopaedic research? Clin Orthop Relat Res 2013;471:3679–3686.

14. Siljander MP, McQuivey KS, Fahs AM, Galasso LA, Serdahely KJ, Karadsheh MS. Current Trends in patient-reported outcome measures in total joint arthroplasty: A study of 4 major orthopaedic journals. J Arthroplasty. 2018;33:3416-3421.

15. Nelissen RG, Pijls BG, Kärrholm J, Malchau H, Nieuwenhuijse MJ, Valstar ER. RSA and registries: the quest for phased introduction of new implants. J Bone Joint Surg Am. 2011;93 Suppl 3:62-5.

16. https://journals.lww.com/jbjsjournal/Pages/Concise-Format-Guidelines.aspx

17. Malak TT, Broomfield JAJ, Palmer AJR, Hopewell S, Carr A, Brown C, Prieto-Alhambra D, Glyn-Jones S. Surrogate markers of long-term outcome in primary total hip arthroplasty: A systematic review. Bone Joint Res 2016;5:206-214.

18. Kärrholm J, Gill RH, Valstar ER. The history and future of radiostereometric analysis. Clin Orthop Relat Res. 2006 Jul;448:10-21.

19. Bohm ER, Kirby S, Trepman E, Hallstrom BR, Rolfson O, Wilkinson JM, Sayers A, Overgaard S, Lyman S, Franklin PD, Dunn J, Denissen G, W-Dahl A, Ingelsrud LH, Navarro RA. Collection and reporting of patient-reported outcome measures in arthroplasty registries: multinational survey and recommendations. Clin Orthop Relat Res. 2021;479(10):2151-2166.

20. Fraser AG, Byrne RA, Kautzner J, Butchart EG, Szymanski P, Leggeri I, de Boer RA, Caiani EG, Van de Werf F, Vardas PE, Badimon L. Implementing the new European Regulations on

medical devices—clinical responsibilities for evidence-based practice. European Heart Journal 2020;41:2589-2596.

21. Wilkinson J, Crosbie A. A UK medical devices regulator's perspective on registries. Biomed Tech (Berl). 2016;61:233-237.

22. Sedrakyan A, Campbell B, Merino JG, Kuntz R, Hirst A, McCulloch P. IDEAL-D: a rational framework for evaluating and regulating the use of medical devices. BMJ 2016;353:i2372.

23. Malchau H, Garellick G, Berry D, Harris WH, Robertson O, Kärrholm J, Lewallen D, Bragdon CR, Lidgren L, Herberts P. Arthroplasty implant registries over the past five decades: development, current, and future impact. J Orthop Res 2018;36:2319-2330.

24. Medical Device Clinical Evaluation Working Group. Post-Market Clinical Follow-Up Studies. International Medical Device Regulator Forum (IMDRF). 25 March 2021. https://www.imdrf.org/sites/default/files/docs/imdrf/final/technical/imdrf-tech-210325-wng65.pdf.

25. Derbyshire B, Prescott RJ, Porter ML. Notes on the use and interpretation of radiostereometric analysis. Acta Orthop. 2009;80:124-30.

26. Ochen Y, Gademan MG, Nelissen RG, Poolman RW, Leenen LP, Houwert RM, Groenwold RH. The potential value of observational studies of elective surgical interventions using routinely collected data. Ann Epidemiol. 2022;76:13-19.

27. Fraser AG. Post-market surveillance of high-risk medical devices needs transparent, comprehensive and independent registries. BMJ Surg Interv Health Technologies 2020;2:e000065.

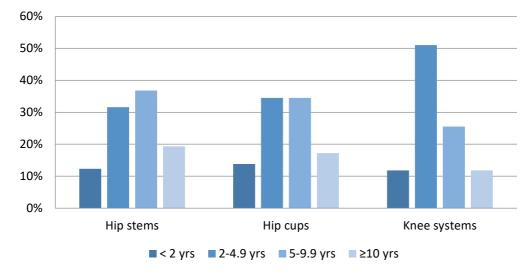
Figure legends

Figure 1. Length of study follow-up by device group

Figure 2. Comparison of cohort studies according to whether or not they were conducted within a registry (median follow-up 5 years for both)

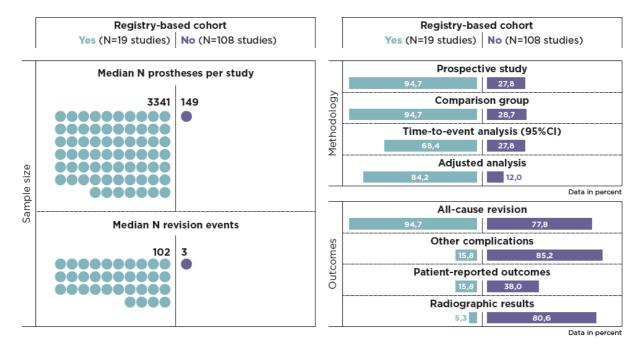
Figure 3. Trends in reported study methodologies for hip and knee implants 1995-2021 (% per period)

Figure 4. Trends in reported study outcomes on hip and knee implants 1995-2021 (% per period)



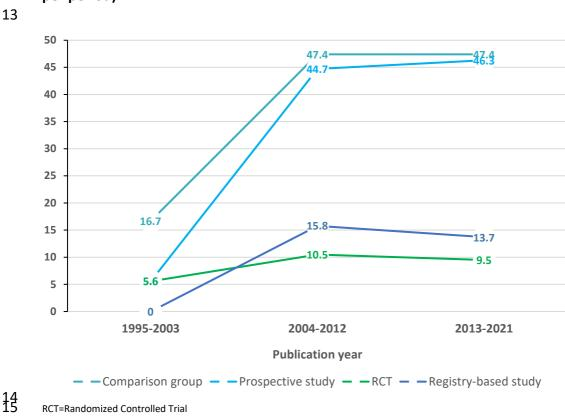
1 Figure 1. Length of study follow-up by device group

5 Figure 2. Comparison of cohort studies according to whether or not they were conducted 6 within a registry (median follow-up 5 years for both)



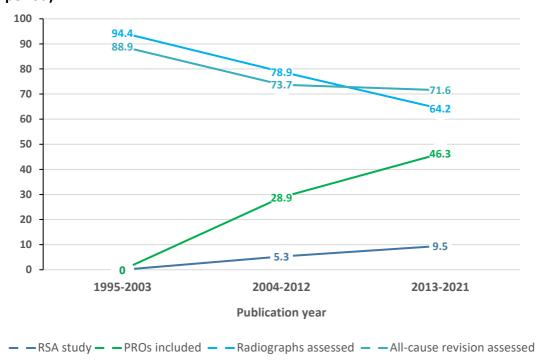
11 Figure 3. Trends in reported study methodologies for hip and knee implants 1995-2021 (%

12 per period)



18 Figure 4. Trends in reported study outcomes on hip and knee implants 1995-2021 (% per

19 period)



4

20 21 22

RSA=Radiostereometric analysis

Implant type	Embase	PubMed	Web of science	N before deduplication	N after deduplication*	N other sources*	N studies included
Hip stem	408	238	293	939	751	9	63
Hip cup	199	50	137	386	302	1	34
Knee	825	399	352	1576	1078	1	54
Total	1432	687	782	2901	2131	11	151

Table 1. Literature search results

*The sum of these two columns is the total number of articles reviewed for inclusion.

Table 1	2. Device names and corresponding p	N pre-market	CE-mark year	N post-market
	Device name	publications	found	publications
	Accolade II	0	Yes	12
	Alloclassic Zweymuller SL	0	Yes	19
	Avenir	0	Yes	4
E	BiContact Cementless	0	Yes	8
Stel	COLLO-MIS	0	Yes	2
Hip Stem	C-Stem AMT Total Hip System	0	Yes	2
Ī	Filler 3ND	0	Yes	1
	MiniHip	0	Yes	8
	QUADRA	0	Yes	7
	Stelia stem	0	Yes	0
	ANA.NOVA cup	0	Yes	2
	aneXys	0	Yes	0
	Cenator	0	Yes	0
đ	EcoFit Cementless	0	Yes	0
Cup	Exceed ABT Cup	0	Yes	4
Hip	IP X-LINKed acetabular cup	0	Yes	0
Т	Plasmacup SC	0	Yes	9
	POLARCUP™ Cemented	0	Yes	3
	RM pressfit Vitamys	0	Yes	8
	Versafit CC Trio	0	Yes	8
	ACS Unc, Unicondylar	0	No	0
	balanSys CR	0	Yes	4
Ε	Innex Gender	0	Yes	0
itei	LCS Complete	0	Yes	10
sys	Logic PS	0	Yes	4
Knee system	NexGen CR	0	Yes	18
ne	Optetrak CR	0	Yes	0
X	Sigma High Performance Partial Knee	0	Yes	3
	TREKKING CR	0	No	2*
	Vanguard CR	0	Yes	13

Table 2. Device names and corresponding pre- and post-market publications

*No CE-mark year information for Trekking; identified publications were from 2012 and 2018

	Hip stems	Hip cups	Knees	All (N =151)
Publication period	(N =63) 1995-2021	(N =34) 2007-2021	(N =54) 2002-2021	(N =151) 1995-2021
Publication period	1995-2021	2007-2021	2002-2021	1995-2021
Location (%)				
Europe	66.7	70.6	61.1	63.6
Americas	23.8	0	29.6	19.9
Asia	1.6	23.5	9.3	9.3
Other	7.9	11.8	1.9	5.3
Study type				
Case report	3.2%	11.8%	1.9%	4.6%
Case-control	-	-	5.6%	2%
Cohort registry-based	7.9%	11.8%	18.5%	12.6%
Other cohorts	84.1%	67.6%	59.3%	71.5%
Retrospective*	83.0%	56.5%	62.5%	72.2%
RCT	4.8%	8.8%	14.8%	9.3%
Comparator group(s) yes	41.3%	23.5%	59.3%	43.7%
Adjusted** analysis yes	25.4%	5.9%	38.9%	25.8%
N prostheses included,	615 - 139	613 - 95	1460 - 180	917 - 139
mean - median (range)	(1-14'147)	(1-14'147)	(1-27'193)	(1-27'193)
Inclusion period, median years	3	2	3	3
Follow-up, median years,	5.5 (0.1-17.8)	5.0 (0.3-15.0)	3.4 (1-13.4)	4.6 (0.1-17.8)
range First inclusion date to publication in years, median range	10 (4-22)	9 (2-21)	11 (3-20)	10 (2-22)
median, range FDA approval to first publication in years, median, range	5 ((-8)-10)	2 (1-3)	5 ((-3)-8)	5 ((-8)-10)
median, range CE-mark date to first publication in years, median, range	9 (3-13)	10 (7-12)	7 (5-10)	9 (3-13)
incular, range				

Table 3. Study characteristics and study methodology

*Percentage of Other cohorts; ** Matching instead of adjustment was used in 1 study

Table 4. Patient characteristics

	Hip stems (N =63)	Hip cups (N =34)	Knees (N =54)	All (N =151)
Patient characteristics				
Age, years, mean (range)	60.6 (41-88)	60.6 (24-75)	68 (54-77)	63.3 (24-88)
Women (%), mean (range)	50.1 (0-100)	46.9 (0-100)	66.8 (10-100)	55.3 (0-100)
Primary OA (%), mean (range)	73.8 (15-100)	68.3 (0-100)	94.5 (78-100)	79.5 (0-100)
Mortality (%), mean - median (range)	11.2 - 7.8 (0-42.8)	6 - 2.2 (0-30.3)	7.7 - 0.9 (0-44.2)	8.7 - 3 (0-44.2)
Lost-to-follow-up (%), mean - median (range)	6.4 - 5 (0-22.1)	5.8 - 4.7 (0-21.1)	6.2 - 5.5 (0-23.4)	6.3 - 5 (0-23.4)

Table 5. Outcomes reported

	Hip stems (N =63)	Hip cups (N =34)	Knees (N =54)	All (N =151)
Type of outcome reported	. ,			. ,
All-cause revision	81%	67.6%	70.4%	74.2%
N revisions reported, median, range	4.5 (0-440)	1.5 (0-440)	3 (0-437)	4 (0-440)
Time-to-event analysis (95%CI)	25.4%	29.4%	33.3%	29.1%
Patient-reported outcomes	23.8%	44.1%	46.3%	36.4%
Imaging	77.8%	85.3%	55.6%	71.5%
RSA study	8.3%	5.9%	9.3%	7.3%
Functional measures	1.6%	2.9%	59.3%	22.5%
Complications (excl. revision)	79.4%	73.5%	66.7%	73.5%
Reported complications %, mean, median (range)				
Prosthesis infection (%)	0.9 - 0.8 (0-2.4)	0.5 - 0.1 (0-2.9)	0.6 - 0.4 (0-2.1)	0.7 – 0.7 (0-2.9)
Dislocation (%)	1.5 - 0.9 (0-8.2)	5.5 - 1.0 (0-100)	0 - 0 (0-0.4)	2.2 - 0 (0-100)
Fracture (%)	8.3 - 1.6 (0-100)	1.3 - 1.1 (0-4.4)	0.2 - 0 (0-1.8)	4.4 - 0.5 (0-100
Thromboembolic event (%)	2.5 - 1.9 (0-8)	1.6 - 0 (0-4.7)	1.0 - 0.2 (0-4.8)	1.9 - 1.4 (0-8)
Myocardial infarction (%)	0.3 - 0 (0-1.2)	0 - 0 (0)	0 - 0 (0)	0.2 - 0 (0-1.2)
"Concern" reported in study				
No concern expressed	87.3%	82.4%	90.7%	87.4%
Potential	4.8%	11.7%	7.4%	7.3%
Yes	7.9%	5.9%	1.9%	5.3%
"Concern" yes/potential based on				
Imaging/Revision/PROs/Other	38/25/0/38%	78/11/0/11%	0/60/40/0%	46/27/9/18%
SA=Radiostereometric analysis				

		Sample	Follow-up				
		size	max.	Comparative			
	Device name	(mean)	(years)	study (%)	study (%)	(%)	(%)
	Accolade II	933	5.5	75	33	25	75
	Alloclassic Zweymuller SL	159.1	15.5	15.8	0	5.3	89.5
	Avenir	294	7	25	0	25	75
E	BiContact Cementless	182.3	17.8	37.5	37.5	12.5	75
Stem	COLLO-MIS	145	5.2	0	0	0	100
Hip	C-Stem AMT Total Hip System	225	6.3	50	50	100	100
Ξ	Filler 3ND	1313	7	100	100	0	100
	MiniHip	68.9	9.4	50	62.5	50	62.5
	QUADRA	2755	11.2	57.1	28.6	42.9	85.7
	Stelia stem	-	-	-	-	-	-
	ANA.NOVA cup	60	2	0	50	0	100
	aneXys	-	-	-	-	-	-
	Cenator	-	-	-	-	-	-
٩	EcoFit Cementless	-	-	-	-	-	-
Cup	Exceed ABT Cup	547.8	6	50	75	75	75
Hip	IP X-LINKed acetabular cup	-	-	-	-	-	-
Т	Plasmacup SC	92.2	15	11.1	44.4	33.3	77.8
	POLARCUP™ Cemented	352	11	33.3	0	33.3	100
	RM pressfit Vitamys	156.5	5	37.5	75	25	50
	Versafit CC Trio	1926	11.2	12.5	25	75	50
	ACS Unc, Unicondylar	-	-	-	-	-	-
	balanSys CR	98.5	10.7	25	25	50	25
Ę	Innex Gender	-	-	-	-	-	-
ter	LCS Complete	1989.5	10.3	60	70	40	100
iys	Logic PS	940	3	75	75	75	50
e B	NexGen CR	1939.2	11.7	66.7	61.1	27.8	77.8
Knee system	Optetrak CR	-	-	-	-	-	-
X	Sigma High Perf. Partial Knee	37.3	2.3	66.7	66.7	100	33.3
	TREKKING CR	164.5	13.4	100	50	100	50
	Vanguard CR	1496.5	10.3	46.2	38.5	46.2	69.2

Table 6. Sample size, follow-up, study methodology and outcomes by implant

Appendix I: list of included devices and corresponding manufacturers

Hip stems:

Trade name	Manufacturer
Accolade II	Stryker
Stelia stem	Stemcup medical product
QUADRA	Medacta
MiniHip	Corin
Filler 3ND	Biotechni
COLLO-MIS	LimaCorporate
C-Stem AMT Total Hip System	DePuy Synthes
BiContact Cementless	Braun
Avenir	Zimmer Biomet
Alloclassic Zweymuller SL	Zimmer Biomet

Hip cups:

Versafit CC Trio	Medacta
RM pressfit Vitamys	Mathys
POLARCUP™ Cemented	Smith & Nephew
Plasmacup SC	Braun
IP X-LINKed acetabular cup	Waldemar Link
Exceed ABT Cup	Zimmer Biomet
EcoFit Cementless	Implantcast
Cenator	Corin
aneXys	Mathys
ANA.NOVA cup	Implantec

Knee systems:

LCS Complete

DePuy Synthes

NexGen CR	Zimmer Biomet
ACS Unc, Unicondylar	Implantcast
balanSys CR	Mathys
Logic RBK	Exactech
Optetrak CR	Exactech
Sigma High Performance Partial Knee	DePuy Synthes
TREKKING CR	Samo
Vanguard CR	Zimmer Biomet
Innex Gender	Zimmer Biomet

Appendix II: searches conducted

This document lists all the searches conducted for each device with screenshots showing exactly what was entered into the search database. The title of each section contains the device name and the date on which the search was conducted. The following table summarises the information by device.

Implant	Implant name	Date of search	Embase	Pubmed	Web of	N after	N other sources	N included
type					Science	deduplication		
hip stem	Accolade II	29/09/2021	48	21	25	73	0	12
hip stem	Alloclassic Zweymuller SL	20/09/2021	121	114	97	317	1	19
hip stem	Avenir	15/09/2021	20	11	51	80	1	4
hip stem	BiContact Cementless	05/10/2021	102	48	43	118	3	8
hip stem	COLLO-MIS	27/09/2021	3	0	0	3	1	2
hip stem	C-Stem AMT Total Hip System	08/10/2021	69	31	34	80	0	2
hip stem	Filler 3ND	15/11/2021	0	0	0	0	1	1
hip stem	MiniHip	07/10/2021	17	9	19	27	1	8
hip stem	QUADRA	20/09/2021	28	4	24	53	1	7
hip stem	Stelia stem	15/11/2021	0	0	0	0	0	0
hip cup	ANA.NOVA cup	04/01/2021	5	2	29	33	0	2
hip cup	aneXys	30/12/2021	1	1	2	2	0	0
hip cup	Cenator	30/12/2021	2	0	0	2	0	0
hip cup	EcoFit Cementless	30/12/2021	13	4	3	14	0	0

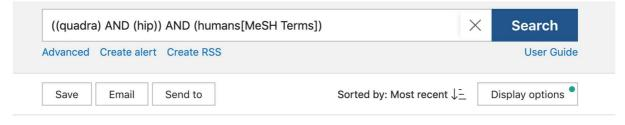
hip cup	Exceed ABT Cup	30/12/2021	35	8	31	62	0	4
hip cup	IP X-LINKed acetabular	04/01/2022	14	3	37	50	0	0
	cup							
hip cup	Plasmacup SC	30/12/2021	62	13	12	65	1	9
hip cup	POLARCUP™ Cemented	30/12/2021	14	2	2	14	0	3
hip cup	Versafit CC Trio	30/12/2021	29	2	2	30	0	8
hip cup	RM pressfit vitamys	01/02/2022	24	15	19	30	0	8
knee	ACS Unc, Unicondylar	17/12/2021	6	9	7	12	0	0
knee	balanSys CR	12/10/2021	15	7	7	16	1	4
knee	Innex Gender	13/10/2021	22	8	10	25	0	0
knee	LCS Complete	18/12/2021	48	18	22	60	0	10
knee	Logic RBK	17/12/2021	77	136	78	241	0	4
knee	NexGen CR	14/10/2021	371	132	113	385	0	18
knee	Optetrak CR	08/12/2021	25	14	13	24	0	0
knee	Sigma High Performance	13/10/2021	37	7	7	44	0	3
	Partial Knee							
knee	TREKKING CR	14/10/2021	13	7	18	23	0	2
knee	Vanguard CR	14/10/2021	211	61	77	248	0	13
			1432	687	782	2131	11	151

Hip stem searches Quadra 20th September 2021

Embase: 28

▼ Search History (4) View Sax						Saved
	# 🔺	Searches	Results	Туре	Actions	Annotations
	1	quadra.mp. [mp=title, abstract, heading word, drug trade name, original title, device manufacturer, drug manufacturer, device trade name, keyword heading word, floating subheading word, candidate term word]	379	Advanced	Display Results More -	\Box
	2	hip.mp. [mp=title, abstract, heading word, drug trade name, original title, device manufacturer, drug manufacturer, device trade name, keyword heading word, floating subheading word, candidate term word]	237233	Advanced	Display Results More *	\Box
	3	1 and 2	32	Advanced	Display Results More -	\Box
	4	limit 3 to (human and (embase or medline))	28	Advanced	Display Results More *	\Box

PubMed: 4



4 results

Web of Science: 24

24 results from Web of Science Core Collection for:
Q quadra (All Fields) and hip (All Fields)
⇔ Copy query link

Avenir 15th September 2021 Embase: 20

# 🔺	Searches	Results	Туре	Actions	Annotations
1	hip.mp. [mp=title, abstract, heading word, drug trade name, original title, device manufacturer, drug manufacturer, device trade name, keyword heading word, floating subheading word, candidate term word]	237061	Advanced	Display Results More •	\Box
2	avenir.mp. [mp=title, abstract, heading word, drug trade name, original title, device manufacturer, drug manufacturer, device trade name, keyword heading word, floating subheading word, candidate term word]	1799	Advanced	Display Results More 🔻	Ç
з	1 and 2	25	Advanced	Display Results More -	\Box
4	limit 3 to (human and (embase or medline))	20	Advanced	Display Results More -	\Box

PubMed: 11

(avenir) AND (hip)	×	Search
Advanced Create alert Create RSS		User Guide
Save Email Send to	Sorted by: Most recent $\downarrow =$	Display options •

11 results

Filters applied: Humans. Clear all

Web of Science

51 results from Web of Science Core Collection for:			
Q avenir (All Fields) and hip (All Fields)	Analyze Results	Citation Report	Create Alert
∞ Copy query link			

Alloclassic Zweymuller 20th September 2021

Embase: 121

# 🔺	Searches	Results	Туре	Actions	Annotations
1	alioclassic.mp. [mp=title, abstract, heading word, drug trade name, original title, device manufacturer, drug manufacturer, device trade name, keyword heading word, floating subheading word, candidate term word]	162	Advanced	Display Results More •	\Box
2	Zweymuller.mp. [mp=title, abstract, heading word, drug trade name, original title, device manufacturer, drug manufacturer, device trade name, keyword heading word, floating subheading word, candidate term word]	281	Advanced	Display Results More -	\Box
3	1 or 2	363	Advanced	Display Results More 🔻	\Box
4	hip.mp. [mp=title, abstract, heading word, drug trade name, original title, device manufacturer, drug manufacturer, device trade name, keyword heading word, floating subheading word, candidate term word]	237233	Advanced	Display Results More -	Ç
5	3 and 4	332	Advanced	Display Results More -	\Box
6	limit 5 to (embase or medline)	302	Advanced	Display Results More -	\Box
7	limit 6 to human	286	Advanced	Display Results More -	\Box
8	limit 7 to randomized controlled trial	18	Advanced	Display Results More •	\Box
9	limit 7 to yr="1996"	2	Advanced	Display Results More -	\Box
10	limit 7 to yr="1976 - 1996"	31	Advanced	Display Results More -	\Box
11	limit 7 to yr="1976 - 2001"	70	Advanced	Display Results More -	\Box
12	limit 7 to yr="1976 - 2006"	121	Advanced	Display Results More 🔻	\Box

PubMed: 114

((alloclassic OR zweymuller) AND (hip)) AND (humans[MeSH Terms])	×	Search
Advanced Create alert Create RSS		User Guide
Save Email Send to Sorted by: Most recer	nt ↓ <u>-</u>	Display options

114 results

Filters applied: Humans, from 1976 - 2006. Clear all

Web of Science: 97

Alloclassic OR Zweymuller (All Fields) and hip (A	ll Fields)	Analyze Results	Citation Report	A Create Aler
ined By:				
ublication Years: 1976 or 1977 or 1978 or 1979 or 19	30 or 1982 or 1985 or 1986 or 1987 or 1988 or 1990 or 1992 or 1993	or 1994 or 1995 or 1996 or 1997 or 1998 or 1999 or 2000 o	2001 or 2002 or 2003 or 2	004 or 2005

COLLO-MIS 27th September 2021

Embase: 3

	# 🔺	Searches	Results	Туре	Actions	Annotations	
0	1	hip.mp. [mp=title, abstract, heading word, drug trade name, original title, device manufacturer, drug manufacturer, device trade name, keyword heading word, floating subheading word, candidate term word]	237347	Advanced	Display Results More *	\Box	Contra
	2	collomis.mp. [mp=title, abstract, heading word, drug trade name, original title, device manufacturer, drug manufacturer, device trade name, keyword heading word, floating subheading word, candidate term word]	1	Advanced	Display Results More -	\Box	
	3	collo mis.mp. [mp=title, abstract, heading word, drug trade name, original title, device manufacturer, drug manufacturer, device trade name, keyword heading word, floating subheading word, candidate term word]	6	Advanced	Display Results More -	\Box	
	4	collo-mis.mp. [mp=title, abstract, heading word, drug trade name, original title, device manufacturer, drug manufacturer, device trade name, keyword heading word, floating subheading word, candidate term word]	6	Advanced	Display Results More -	\Box	
	5	2 or 3 or 4	7	Advanced	Display Results More *	\Box	
	6	1 and 5	7	Advanced	Display Results More -	\Box	
	7	limit 6 to (human and (embase or medline) and yr="1998 -Current")	3	Advanced	Display Results More -	\Box	

PubMed: 0

((collo mis OR collo-mis OR collomis) AND	(hip)) AND (humans[MeSH Terr $ imes$	Search
Advanced Create alert Create RSS		User Guide
Save Email Send to	Sorted by: Most recent \downarrow	Display options •

184 results

The following term was not found in PubMed: collo-mis

Showing results for ((collo mis OR collo-mis OR colloids) AND (hip)) AND (humans[MeSH Terms])

Your search for ((collo mis OR collo-mis OR collomis) AND (hip)) AND (humans[MeSH Terms]) retrieved no results

Web of Science: 0

DOCUMENTS	AUTHORS CITED	REFERENCES STRUCTURE		
Your search found	d no results			
	and/or broaden your Check our <mark>walkthroug</mark>	search parameters h, videos, or our help pages		
All Fields	~	collomis OR collo-mis OR collo n	nis	×
All Fields	Ŷ			
And ~ All Field		hip		 ×

Accolade II: 29th September 2021

Embase: 48

(#1 was hip.mp, #2 was accolade II.mp, missing in image below)

• 5	earc	h History (6)				View S
	# 🔺	Searches	Results	Туре	Actions	Annotations
	3	accolade 2.mp. [mp=title, abstract, heading word, drug trade name, original title, device manufacturer, drug manufacturer, device trade name, keyword heading word, floating subheading word, candidate term word]	3	Advanced	Display Results More -	Ç
	4	2 or 3	52	Advanced	Display Results More •	\Box
	5	1 and 4	52	Advanced	Display Results More •	\Box
	6	limit 5 to (human and (embase or medline) and yr="2002 -Current")	48	Advanced	Display Results More •	\Box

PubMed: 21

(((accolade II OR accolade 2) AND (hip)) AND (humans[MeSH Terms])) AND (("2002/01/01"[Date - Publication] : "3000"[Date - Publication]))

(((accolade II OR accolade 2) AND	(hip)) AND (humans[MeSH Terms])) AN $ imes$	Search
Advanced Create alert Create RSS		User Guide
Save Email Send to	Sorted by: Most recent \downarrow –	Display options •

21 results

Web of Science: 25

25 results from Science Citation Index Expanded (SCI-EXPANDED), Social Sciences Citation Index (SSCI), Ar Citation Index – Science (BKCI-S), Book Citation Index – Social Sciences & Humanities (BKCI-SSH), Emerging Chemical Reactions (CCR-EXPANDED), Index Chemicus (IC):		•	
Q accolade II OR accolade 2 (All Fields) and hip (All Fields) and 2002-2025 (Year Published)	Analyze Results	Citation Report	Create Alert
Did you mean? accolades II OR accolades 2 (All Fields) and hip (All Fields) and 2002-2025 (Year Published) 24 results			

Bicontact: 5th October 2021

Embase: 102

#▲	Searches	Results	Туре	Actions	Annotations	
1	hip.mp. [mp=title, abstract, heading word, drug trade name, original title, device manufacturer, drug manufacturer, device trade name, keyword heading word, floating subheading word, candidate term word]	237675	Advanced	Display Results More -	\Box	Contrac
2	bicontact.mp. [mp=title, abstract, heading word, drug trade name, original title, device manufacturer, drug manufacturer, device trade name, keyword heading word, floating subheading word, candidate term word]	124	Advanced	Display Results More -	Ç	
3	bi-contact.mp. [mp=title, abstract, heading word, drug trade name, original title, device manufacturer, drug manufacturer, device trade name, keyword heading word, floating subheading word, candidate term word]	5	Advanced	Display Results More *	Ç	
4	2 or 3	128	Advanced	Display Results More 🔻	\Box	
5	1 and 4	126	Advanced	Display Results More *	\Box	
6	limit 5 to (human and (embase or medline) and yr="1978 - 2018")	102	Advanced	Display Results More -	\Box	

Combine with the Com

PubMed: 48

(((bi-contact OR bicontact) AND (hip)) AND (humans[MeSH Terms])) AND (("1978"[Date - Publication] : "2018"[Date - Publication]))

Search	/IeSH Terms])) AND $ imes$	ontact) AND (hip)) Al	ntact OR bi	(((bi-cor
User Guide		Create RSS	Create aler	dvanced
Display options	prted by: Most recent \downarrow_{-}^{-}	Send to	Email	Save

48 results

Web of Science: 43

43 results from Science Citation Index Expanded (SCI-EXPANDED), Social Sciences Citation Index (SSCI), Arts & Humanities Citation Index (A&HCI), Book Citation Index – Science (BKCI-S), Book Citation Index – Social Sciences & Humanities (BKCI-SSH), Emerging Sources Citation Index (ESCI), Current Chemical Reactions (CCR-EXPANDED), Index Chemicus (IC):

 Q. bicontact OR bi-contact (All Fields) and hip (All Fields) and 1988-2018 (Year Published)
 Analyze Results
 Citation Report
 Create Alert

 Did you mean? biocontact OR bi-contact (All Fields) and hip (All Fields) and 1988-2018 (Year Published) | 12 results
 Did you mean? biocontact OR bi-contact (All Fields) and hip (All Fields) and 1988-2018 (Year Published) | 12 results

Minihip 7th October 2021

▼ Search History (6)								
	# 🔺	Searches	Results	Туре	Actions	Annotations		
	1	hip.mp. [mp-title, abstract, heading word, drug trade name, original title, device manufacturer, drug manufacturer, device trade name, keyword heading word, floating subheading word, candidate term word]	237752	Advanced	Display Results More -	\Box	Contract	
	2	minihip.mp. [mp=title, abstract, heading word, drug trade name, original title, device manufacturer, drug manufacturer, device trade name, keyword heading word, floating subheading word, candidate term word]	21	Advanced	Display Results More -	\Box		
	3	mini-hip.mp. [mp-title, abstract, heading word, drug trade name, original title, device manufacturer, drug manufacturer, device trade name, keyword heading word, floating subheading word, candidate term word]	9	Advanced	Display Results More -	\Box		
	4	2 or 3	29	Advanced	Display Results More -	\Box		
	5	1 and 4	29	Advanced	Display Results More -	\Box		
	6	limit 5 to (human and (embase or medline) and yr="1998 -Current")	17	Advanced	Display Results More 🔻	Q		

PubMed: 9

(((minihip OR mini-hip) AND (hip)) AND (humans[MeSH Terms])) AND (("1998"[Date - Publication] : "3000"[Date - Publication]))

Search	AND (humans[MeSH Terms])) AND (("1! $ imes$	ip) AND (h	ip OR mini-h	(((minihi
User Guide		Create RS	Create alert	Advanced
Display options •	Sorted by: Most recent \downarrow_{-}^{-}	Send to	Email	Save

9 results

Web of Science: 19

19 results from Science Citation Index Expanded (SCI-EXPANDED), Social Sciences Citation Index (SSCI) Citation Index – Science (BKCI-S), Book Citation Index – Social Sciences & Humanities (BKCI-SSH), Emery Chemical Reactions (CCR-EXPANDED), Index Chemicus (IC):	
Q hip (All Fields) and minihip OR mini-hip (All Fields) and 1998-2025 (Year Published)	Analyze Results Citation Report Create Alert
Did you mean? hip (All Fields) and minihis OR mini-hip (All Fields) and 1998-2025 (Year Published) 5 results	

CSTEM 8th October 2021

Embase 69

▼ Sea	arch	h History (6)				View	Saved
#		Searches	Results	Туре	Actions	Annotations	
1		hip.mp. [mp=title, abstract, heading word, drug trade name, original title, device manufacturer, drug manufacturer, device trade name, keyword heading word, floating subheading word, candidate term word]	237796	Advanced	Display Results More •	\Box	Contract
2		c-stem.mp. [mp=title, abstract, heading word, drug trade name, original title, device manufacturer, drug manufacturer, device trade name, keyword heading word, floating subheading word, candidate term word]	142	Advanced	Display Results More •	\Box	
. 3		cstem.mp. [mp=itile, abstract, heading word, drug trade name, original title, device manufacturer, drug manufacturer, device trade name, keyword heading word, floating subheading word, candidate term word]	6	Advanced	Display Results More •	\Box	
- 4	4	2 or 3	148	Advanced	Display Results More -	\Box	
5	5	1 and 4	83	Advanced	Display Results More *	\Box	
- e	6	limit 5 to (human and (embase or medline) and yr="1995 -Current")	69	Advanced	Display Results More -	\Box	

PubMed: 31

(((c-stem OR cstem) AND (hip)) AND (humans[MeSH Terms])) AND (("1995"[Date - Publication] : "3000"[Date - Publication]))

(((c-stem OR cstem) AND (hip)) AND (hur	mans[MeSH Terms])) AND (("199 $ imes$	Search
Advanced Create alert Create RSS		User Guide
Save Email Send to	Sorted by: Most recent \downarrow_{-}^{-}	Display options •

31 results

Web of Science: 34

34 results from Science Citation Index Expanded (SCI-EXPANDED), Social Sciences Citation Index (SSCI), A Citation Index – Science (BKCI-S), Book Citation Index – Social Sciences & Humanities (BKCI-SSH), Emergin Chemical Reactions (CCR-EXPANDED), Index Chemicus (IC):			
Q c-stem OR cstem (All Fields) and hip (All Fields) and 1995-2025 (Year Published)	Analyze Results	Citation Report	Create Alert
Did you mean? c-stem OR cutem (All Fields) and hip (All Fields) and 1995-2025 (Year Published) 34 results			

Filler 3ND 15th November 2021

Searches were not restricted by date or to humans as no results were returned)

Embase 0

# 🔺	Searches	Results	Туре	Actions	Annotations
1	hip.mp. [mp=title, abstract, heading word, drug trade name, original title, device manufacturer, drug manufacturer, device trade name, keyword heading word, floating subheading word, candidate term word]	239349	Advanced	Display Results More -	\Box
2	Filler 3ND.mp. [mp=title, abstract, heading word, drug trade name, original title, device manufacturer, drug manufacturer, device trade name, keyword heading word, floating subheading word, candidate term word]	0	Advanced	Save More -	\Box
3	Filler 3 ND.mp. [mp-title, abstract, heading word, drug trade name, original title, device manufacturer, drug manufacturer, device trade name, keyword heading word, floating subheading word, candidate term word]	0	Advanced	Save More -	\Box
4	filler 3-ND.mp. [mp=title, abstract, heading word, drug trade name, original title, device manufacturer, drug manufacturer, device trade name, keyword heading word, floating subheading word, candidate term word]	0	Advanced	Save More -	\Box
5	filler three.mp. [mp=title, abstract, heading word, drug trade name, original title, device manufacturer, drug manufacturer, device trade name, keyword heading word, floating subheading word, candidate term word]	7	Advanced	Display Results More •	\Box
6	1 and 5	0	Advanced	Save More -	\Box

PubMed: 0

It returns 8 but none of them include the phrases.

	×	Search
		User Guide
ed by: Most recent	↓ <u>-</u> Dis	play options 🗱 📍
\left < Page	1	of 1 \rangle \gg
nree"		

Your search found no r	Your search found no results							
	Check the spelling and/or broaden your search parameters Need more help? Check our walkthrough, videos, or our help pages							
All Fields	"filler 3ND" OR "filler three" OR "filler 3-ND"	×						
⊖ And ∽ All Fields	~ hip	×						

Stelia 15th November 2021

Embase: 0

v S	earch	History (3)			View	Saved
	# 🔺	Searches	Results	Туре	Actions	Annotations
	1	stelia.mp. (mp=title, abstract, heading word, drug trade name, original title, device manufacturer, drug manufacturer, device trade name, keyword heading word, floating subheading word, candidate term word)	2	Advanced	Display Results More •	\Box
	2	hip.mp. [mp=title, abstract, heading word, drug trade name, original title, device manufacturer, drug manufacturer, device trade name, keyword heading word, floating subheading word, candidate term word]	239349	Advanced	Display Results More 🔻	\Box
	3	1 and 2	0	Advanced	Save More 🔻	\Box

PubMed: 0

(stelia) AND (hip)	× Search
Advanced Create alert Create RSS	User Guide
Save Email Send to	Sorted by: Most recent \downarrow_{-}^{-} Display options 🌣 $^{\bullet}$
11 results	$\langle\!\langle$ \langle Page 1 of 2 \rangle $\rangle\!\rangle$

Showing results for (stella) AND (hip) Your search for (stelia) AND (hip) retrieved no results

Web of Science: 0

Your search found no resu	lts		
Check the spelling and/or b Need more help? Check our			
All Fields	~	stelia	9
And ~ All Fields		hip	~

Cup searches

Versafit 30th December 2021

Embase: 29

	▼ Sear	ch History (6)				View S	Saved
 1 versafitcup.mp. limp-title, abstract, heading word, drug trade name, orginal title, device manufacturer, drug manufacturer, device trade name, la Advanced Display Results More * 2 versafit.mp. [mp-title, abstract, heading word, drug trade name, orginal title, device manufacturer, drug manufacturer, device trade name, la Advanced Display Results More * 3 1 or 2 3 1 or 2 4 Advanced Display Results More * 4 Advanced Display Results More * 5 3 and 4 	□ #▲	Searches	Results	Туре	Actions	Annotations	
keyword heading word, floating subheading word, candidate term word] 34 Advanced Display Results More * Image: Control of Con	1		14	Advanced	Display Results More -	\Box	Contract
 4 hip.mp. [mp=tite, abstract, heading word, drug trade name, original title, device manufacturer, drug manufacturer, device trade name, keyword heading word, floating subheading word, candidate term word] 5 3 and 4 240576 Advanced Display Results More * Comparison of the advanced Display Results More * 	2		20	Advanced	Display Results More *	\Box	
keyword heading word, floating subheading word, candidate term word]	3	1 or 2	34	Advanced	Display Results More -	\Box	
	4		240576	Advanced	Display Results More -	\Box	
🗋 6 limit 5 to (human and (embase or medline) and yr="1994-Current") 29 Advanced Display Results More *	5	3 and 4	33	Advanced	Display Results More -	\Box	
	6	limit 5 to (human and (embase or medline) and yr="1994 -Current")	29	Advanced	Display Results More -	\Box	

PubMed: 2

(((versafit OR versafitcup) AND (hip)) AND (humans[MeSH Terms])) AND (("1994"[Date - Publication] : "3000"[Date - Publication]))

Advanced Create alert Create RSS			User Guide
Save Email Send to	Sorted by: Most recent $\downarrow =$	Displ	ay options 🗱 📍
Save Email Send to	Sorted by: Most recent $\downarrow_$	Displ	ay options 🎗

Web of Science: 2

1	2 results from Science Citation Index Expanded (SCI-EXPANDED), Social Sciences Citation Index (SSCI), Arts & Huma Index – Science (BKCI-S), Book Citation Index – Social Sciences & Humanities (BKCI-SSH), Emerging Sources Citatio (CCR-EXPANDED), Index Chemicus (IC):			
	Q versafit OR versafitcup (All Fields) and hip (All Fields) and 1994-2025 (Year Published)	Analyze Results	Citation Report	Create Alert

Polar cup cemented 30th December 2021

Embase 14

¥ S	Search History (4) View Sav			Saved		
	# 🔺	Searches	Results	Туре	Actions	Annotations
	1	polarcup.mp. [mp=title, abstract, heading word, drug trade name, original title, device manufacturer, drug manufacturer, device trade name, keyword heading word, floating subheading word, candidate term word]	17	Advanced	Display Results More V	\Box
	2	hip.mp. [mp=title, abstract, heading word, drug trade name, original title, device manufacturer, drug manufacturer, device trade name, keyword heading word, floating subheading word, candidate term word]	240576	Advanced	Display Results More v	\Box
	3	1 and 2	17	Advanced	Display Results More -	\Box
	4	limit 3 to (human and (embase or medline) and yr="2004 -Current")	14	Advanced	Display Results More *	\Box
Sa	Ve	Remove Combine with: AND OR				

PubMed: 2

(((polarcup) AND (hip)) AND (humans[MeSH Terms])) AND (("2004"[Date - Publication] : "3000"[Date - Publication]))

(((polarcup) AND (hip)) AND (humans[M	leSH Terms])) AND (("2004"[Date	\times	Search
Advanced Create alert Create RSS			User Guide
Save Email Send to	Sorted by: Most recent \downarrow <u>–</u>	Dis	splay options 🗱 📍
? results	巛 🤇 Page	1	of 1 $>$ \gg

Web of Science: 2

2 results from Science Citation Index Expanded (SCI-EXPANDED), Social Sciences Citation Index (SSCI), Arts & Hum				
idex – Science (BKCI-S), Book Citation Index – Social Sciences & Humanities (BKCI-SSH), Emerging Sources Citation Index (ESCI), Current Chemical Reactions CCR-EXPANDED), Index Chemicus (IC):				
Q polarcup (All Fields) and hip (All Fields) and 2004-2025 (Year Published)	Analyze Results	Citation Report	Create Alert	
∞ Copy query link				

Plasmacup 30th December 2021

· · · · · ·	
Embase: 62	
Search History (4)	

▼ Sea	arch	History (4)			View	Saved
#		Searches	Results	Туре	Actions	Annotations
	1	plasmacup.mp. [mp=tite, abstract, heading word, drug trade name, original title, device manufacturer, drug manufacturer, device trade name, keyword heading word, floating subheading word, candidate term word]	76	Advanced	Display Results More •	\Box
	2	hip.mp. [mp=title, abstract, heading word, drug trade name, original title, device manufacturer, drug manufacturer, device trade name, keyword heading word, floating subheading word, candidate term word]	240576	Advanced	Display Results More *	Ç
	3	1 and 2	72	Advanced	Display Results More -	\Box
	4	limit 3 to (human and (embase or medline) and yr="1987 - 2017")	62	Advanced	Display Results More 🔻	\Box

PubMed: 13

(((plasmacup) AND (hip)) AND (humans[MeSH Terms])) AND (("1987"[Date - Publication] : "2017"[Date - Publication]))

Advanced Create alert Create RSS	U	ser Guide
Save Email Send to	Sorted by: Most recent \downarrow Display opti	ons 🛠 📍
13 results	<pre>《 Page 1 of 1 </pre>	> >>>>>>>>>>>>>>>>>>>>>>>>>>>>>>>>>>>>>
eb of Science: 12		
	Social Sciences Citation Index (SSCI), Arts & Humanities Citation Index (A& nces & Humanities (BKCI-SSH), Emerging Sources Citation Index (ESCI), Cur	

Exceed ABT 30th December 2021

Embase 35

¥ S	earc	h History (9)				View S	Saved
	# 🔺	Searches	Results	Туре	Actions	Annotations	
	1	exceed.mp. [mp=title, abstract, heading word, drug trade name, original title, device manufacturer, drug manufacturer, device trade name, keyword heading word, floating subheading word, candidate term word]	52174	Advanced	Display Results More *	Q	≜ Contrac
	2	ABT.mp. [mp=title, abstract, heading word, drug trade name, original title, device manufacturer, drug manufacturer, device trade name, keyword heading word, floating subheading word, candidate term word]	11919	Advanced	Display Results More +	Ç	
	3	1 and 2	45	Advanced	Display Results More 👻	\Box	
	4	advance bearing technology.mp. [mp=title, abstract, heading word, drug trade name, original title, device manufacturer, drug manufacturer, device trade name, keyword heading word, floating subheading word, candidate term word]	0	Advanced	Save More -	\Box	
	5	(exceed and zimmer).mp: [mp=title, abstract, heading word, drug trade name, original title, device manufacturer, drug manufacturer, device trade name, keyword heading word, floating subheading word, candidate term word]	46	Advanced	Display Results More *	Q	
	6	hip.mp. [mp=title, abstract, heading word, drug trade name, original title, device manufacturer, drug manufacturer, device trade name, keyword heading word, floating subheading word, candidate term word]	240576	Advanced	Display Results More *	Ç	
	7	3 or 4 or 5	77	Advanced	Display Results More -	\Box	
	8	6 and 7	44	Advanced	Display Results More +		
	9	limit 8 to (human and (embase or medline) and yr="1996 -Current")	35	Advanced	Display Results More -	Q	

PubMed: 8

"advance bearing technology" does not match anything so pubmed changes the search to not quote it. It was therefore not searched.

(((exceed AND ABT) OR (exceed AND zimmer)) AND (hip)) AND (("1996"[Date - Publication] : "2025"[Date - Publication]))

dvanced Create alert Create RSS	User Guide
Save Email Send to	Sorted by: Most recent \downarrow_{-}^{-} Display options \ddagger^{\bullet}
results	<pre></pre>

Web of Science: 31

"advance bearing technology" also gives no results

	ence (BKCI-S), Book	Citation Index – Social S		tation Index (SSCI), Arts & Hur (BKCI-SSH), Emerging Source			
Q (exceed AND ABT) OR	(exceed AND zimmer) (All Fi	ields) and hip (All Fields) and 1996-20	025 (Year Published)		Analyze Results	Citation Report	Create Alert
•• Copy query link							
Publications	You may also like						
Refine results		D/31 Add To Marked List	Export ~		Sort by:	Relevance 🗸 🤇	1 of 1 >

Anexys 30th December 2021


Embase: 1

Sea	▼ Search History (4) View Saved					Saved
#	¥ 🔺	Searches	Results	Туре	Actions	Annotations
		aneXys.mp. [mp=title, abstract, heading word, drug trade name, original title, device manufacturer, drug manufacturer, device trade name, keyword heading word, floating subheading word, candidate term word]	2	Advanced	Display Results More -	\Box
		hip.mp. [mp=title, abstract, heading word, drug trade name, original title, device manufacturer, drug manufacturer, device trade name, keyword heading word, floating subheading word, candidate term word]	240576	Advanced	Display Results More -	\Box
	3	1 and 2	1	Advanced	Display Results More -	\Box
	4	limit 3 to (human and (embase or medline) and yr="2005 -Current")	1	Advanced	Display Results More -	\Box

Save Remove Combine with: AND OR

PubMed: 1

(((anexys) AND (hip)) AND (humans[MeSH Terms])) AND (("2005"[Date - Publication] : "3000"[Date - Publication]))



Web of Science: 2

One of them is the one from pubmed and embase

2 results from Science Citation Index Expanded (SCI-EXPANDED), Social Sciences Citation Index (SSCI), Arts & Humanities Citation Index (A&HCI), Book Citation Index - Science (BKCI-S), Book Citation Index - Social Sciences & Humanities (BKCI-SSH), Emerging Sources Citation Index (ESCI), Current Chemical Reactions (CCR-EXPANDED), Index Chemicus (IC):

Q anexys (All Fields) and hip (All Fields) and 2005-2025 (Year Published)

Analyze Results Citation Report Create Alert

Cenator 30th December 2021

Embase: 2

¥ S	▼ Search History (4) View Saved					Saved
	# 🔺	Searches	Results	Туре	Actions	Annotations
	1	cenator.mp. [mp=title, abstract, heading word, drug trade name, original title, device manufacturer, drug manufacturer, device trade name, keyword heading word, floating subheading word, candidate term word]	5	Advanced	Display Results More -	\Box
	2	hip.mp. [mp=title, abstract, heading word, drug trade name, original title, device manufacturer, drug manufacturer, device trade name, keyword heading word, floating subheading word, candidate term word]	240576	Advanced	Display Results More -	\Box
	3	1 and 2	5	Advanced	Display Results More -	\Box
	4	limit 3 to (human and (embase or medline) and yr="1982 -2012")	2	Advanced	Display Results More -	\Box

PubMed: 0

(((cenator) AND (hip)) AND (humans[M	leSH Terms])) AND (("1982"[Date - $ imes$ Search
Advanced Create alert Create RSS	User Guide
Save Email Send to	Sorted by: Most recent \downarrow_{-}^{-} Display options 🛠 $^{\bullet}$
3 results	\ll $<$ Page 1 of 1 $>$ \gg

Showing results for (((senator) AND (hip)) AND (humans[MeSH Terms])) AND (("1982" [Date - Publication] : "2012"[Date - Publication]))

Your search for (((cenator) AND (hip)) AND (humans[MeSH Terms])) AND (("1982"[Date - Publication] : "2012" [Date - Publication])) retrieved no results

Web of Science: 0

	Your sea	rch found no results						
	Check the spelling and/or broaden your search parameters Need more help? Check our walkthrough, videos, or our help pages							
	All Fields	~	cenator	×				
Θ	And ~	All Fields ~	hip	×				
Θ	And ~	Year Published 🗸 🗸	1982-2012	×				

Ecofit 30th December 2021

Embase: 13

v S	▼ Search History (4) View Sav					Saved
	# 🔺	Searches	Results	Туре	Actions	Annotations
	1	ecofit.mp. [mp-title, abstract, heading word, drug trade name, original title, device manufacturer, drug manufacturer, device trade name, keyword heading word, floating subheading word, candidate term word]	26	Advanced	Display Results More -	\Box
	2	hip.mp. [mp=title, abstract, heading word, drug trade name, original title, device manufacturer, drug manufacturer, device trade name, keyword heading word, floating subheading word, candidate term word]	240576	Advanced	Display Results More -	\Box
	з	1 and 2	17	Advanced	Display Results More •	\Box
	4	limit 3 to (human and (embase or medline) and yr="1997 -Current")	13	Advanced	Display Results More *	\Box

PubMed: 4

(((ecofit) AND (hip)) AND (humans[MeSH Terms])) AND (("1997"[Date - Publication] : "3000"[Date - Publication]))

(((ecofit) AND (hip)) AND (humans[MeS	H Terms])) AND (("1997"[Date - Pt 🛛 🗙 Search
Advanced Create alert Create RSS	User Guide
Save Email Send to	Sorted by: Most recent \downarrow Display options 🛠 \bullet
4 results	\ll \langle Page 1 of 1 \rangle \gg
Ontimisation of the drill-in beh	aviour of the EcoFit SC threaded cup
eb of Science: 3	
	D), Social Sciences Citation Index (SSCI), Arts & Humanities Citation Index (A&HCI), E & Humanities (BKCI-SSH), Emerging Sources Citation Index (ESCI), Current Chemica

Q ecofit (All Fields) and hip (All Fields) and 1997-2025 (Year Published)	Analyze Results	Citation Report	Create Alert

Link IP 4th Jan 2022

Embase: 14 ▼ Search History (4) View Saved						Saved
	# 🔺	Searches	Results	Туре	Actions	Annotations
	1	(IP and link).mp. [mp-title, abstract, heading word, drug trade name, original title, device manufacturer, drug manufacturer, device trade name, keyword heading word, floating subheading word, candidate term word]	1966	Advanced	Display Results More *	\Box
	2	hip.mp. [mp=title, abstract, heading word, drug trade name, original title, device manufacturer, drug manufacturer, device trade name, keyword heading word, floating subheading word, candidate term word]	240988	Advanced	Display Results More -	\Box
	3	1 and 2	23	Advanced	Display Results More -	\Box
	4	limit 3 to (human and (embase or medline) and yr=*2000 -Current*)	14	Advanced	Display Results More -	\Box

PubMed: 3

(((Link AND IP) AND (hip)) AND (humans[MeSH Terms])) AND (("2000"[Date - Publication] : "3000"[Date - Publication]))

(((Link AND IP) AND (hip)) AND (humans[M	eSH Terms])) AND (("2000"[Da 🛛 🗙 Search	n
Advanced Create alert Create RSS	User (Guide
Save Email Send to	Sorted by: Most recent \downarrow Display options	\$₽
3 results Web of Science: 37	\ll $<$ Page 1 of 1 $>$	>>>>
37 results from Science Citation Index Expanded (SCI-EXPANDED), Soci	al Sciences Citation Index (SSCI), Arts & Humanities Citation Index (A&HCI), Boo & Humanities (BKCI-SSH), Emerging Sources Citation Index (ESCI), Current Cher	
Q Link AND IP (All Fields) and hip (All Fields) and 2000-2025 (Year Published)	Analyze Results Citation Report	Create Alert

- ...

ANA.NOVA 4th Jan 2022

Embase: 5

▼ Se	arch	h History (7)				View	Saved
	#▲	Searches	Results	Туре	Actions	Annotations	
	1	(ana and nova).mp. [mp=title, abstract, heading word, drug trade name, original title, device manufacturer, drug manufacturer, device trade name, keyword heading word, floating subheading word, candidate term word]	79	Advanced	Display Results More -	\Box	Contract
	2	"ana.nova".mp. [mp=title, abstract, heading word, drug trade name, original title, device manufacturer, drug manufacturer, device trade name, keyword heading word, floating subheading word, candidate term word]	3	Advanced	Display Results More -	\Box	
	3	"alpha cup".mp. [mp=litile, abstract, heading word, drug trade name, original title, device manufacturer, drug manufacturer, device trade name, keyword heading word, floating subheading word, candidate term word]	2	Advanced	Display Results More -	\Box	
	4	1 or 2 or 3	84	Advanced	Display Results More -	\Box	
	5	hip.mp. [mp=title, abstract, heading word, drug trade name, original title, device manufacturer, drug manufacturer, device trade name, keyword heading word, floating subheading word, candidate term word]	240988	Advanced	Display Results More -	\Box	
	6	4 and 5	9	Advanced	Display Results More -	\Box	
	7	limit 6 to (human and (embase or medline) and yr="2003 -Current")	5	Advanced	Display Results More -	\Box	

PubMed: 2 "alpha cup" not found "ana.nova" not found

((((ana AND nova) OR (ana nova)) AND (hip)) AND (humans[MeSH Terms])) AND (("2003"[Date - Publication] : "3000"[Date - Publication]))

((((ana AND nova) OR (ana nova)) AND (hip)) AND (humans[MeSH Terms])	\times	Search
Advanced Create alert Create RSS			User Guide
Save Email Send to	Sorted by: Most recent \downarrow_{-}^{-}	Dis	play options 🗱 📍
2 results		1	of 1 \rangle \gg
Web of Science: 29			
29 results from Science Citation Index Expanded (SCI-EXPAN Citation Index – Science (BKCI-S), Book Citation Index – Socia Reactions (CCR-EXPANDED), Index Chemicus (IC):			

RM pressfit vitamys 22nd Jan 2022

(Mathys)

Just searched RM pressfit as vitamys is a particular type

🔍 (((((ALL=("ana nova")) OR ALL=("ana.nova")) OR ALL=(ana AND nova)) OR ALL=("alpha cup")) AND ALL=(hip)) AND PY=(2003-2025)

CE-marking date from Olga in "Re: Update and another question" of 2009

Embase: 24

▼ Search History (4) View Saved						
	# 🔺	Searches	Results	Туре	Actions	Annotations
	1	(RM and (pressfit or press-fit)).mp. [mp=title, abstract, heading word, drug trade name, original title, device manufacturer, drug manufacturer, device trade name, keyword heading word, floating subheading word, candidate term word]	30	Advanced	Display Results More -	\Box
	2	hip.mp. [mp=title, abstract, heading word, drug trade name, original title, device manufacturer, drug manufacturer, device trade name, keyword heading word, floating subheading word, candidate term word]	242231	Advanced	Display Results More *	\Box
	3	1 and 2	29	Advanced	Display Results More 🔻	\Box
	4	limit 3 to (human and (embase or medline) and yr="1999 -Current")	24	Advanced	Display Results More •	\Box

Save Remove Combine with: AND OR

Analyze Results Citation Report Create Alert

PubMed: 15

((RM AND (pressfit OR press-fit)) AND (humans[MeSH Terms])) AND (("1999"[Date - Publication] : "3000"[Date - Publication]))

Advanced Create alert Create RSS	User Guide
Save Email Send to	Sorted by: Best match Display options 🛠
15 results	<pre></pre>
b of Science: 19	

		·
Did you mean? (((ALL=(pressfits OR press-fit)) AND ALL=(hip)) AND PY=(1999-2025)) AND ALL=(RM) 10 results		
© Copy query link		

Knee searches

Balansys CR 12th October 2021

Embase: 15

		Searches	Results	Туре	Actions	Annotations
		balansys.mp. [mp=title, abstract, heading word, drug trade name, original title, device manufacturer, drug manufacturer, device trade name, keyword heading word, floating subheading word, candidate term word]	21	Advanced	Display Results More *	\Box
] 2		knee.mp. [mp=title, abstract, heading word, drug trade name, original title, device manufacturer, drug manufacturer, device trade name, keyword heading word, floating subheading word, candidate term word]	249393	Advanced	Display Results More -	\Box
3	3	1 and 2	21	Advanced	Display Results More -	\Box
- 4	4	limit 3 to (human and (embase or medline) and yr="1988 - 2018")	15	Advanced	Display Results More -	\Box

PubMed: 7

(((balansys) AND (knee)) AND (humans[MeSH Terms])) AND (("1988"[Date - Publication] : "3000"[Date - Publication]))

(((balan	isys) AND (ki	nee)) AND (humans[I	MeSH Terms])) AND (("1988"[Date X	Search
Advanced	Create alert	Create RSS		User Guid
Save	Email	Send to	Sorted by: Most recent \downarrow -	Display options

7 results

Web of Science: 7

7 results from Science Citation Index Expanded (SCI-EXPANDED), Social Sciences Citation Index (SSCI), Art: Citation Index – Science (BKCI-S), Book Citation Index – Social Sciences & Humanities (BKCI-SSH), Emerging Chemical Reactions (CCR-EXPANDED), Index Chemicus (IC):			
Q. knee (All Fields) and balansys (All Fields) and 1988-2018 (Year Published)	Analyze Results	Citation Report	Create Alert
Did you mean? knee (All Fields) and balances (All Fields) and 1988-2018 (Year Published) 4,745 results © Copy query link	-		

Sigma high performance partial knee 13th October

Embase: 37

• 5	Searc	h History (11)				View	Saveo
	# 🔺	Searches	Results	Туре	Actions	Annotations	
	1	sigma.mp. [mp=title, abstract, heading word, drug trade name, original title, device manufacturer, drug manufacturer, device trade name, keyword heading word, floating subheading word, candidate term word]	392337	Advanced	Display Results More *	\Box	Co
	2	knee.mp. [mp=title, abstract, heading word, drug trade name, original title, device manufacturer, drug manufacturer, device trade name, keyword heading word, floating subheading word, candidate term word]	249432	Advanced	Display Results More *	\Box	
	3	uni.mp. [mp=title, abstract, heading word, drug trade name, original title, device manufacturer, drug manufacturer, device trade name, keyword heading word, floating subheading word, candidate term word]	16779	Advanced	Display Results More -	\Box	
	4	partial.mp. [mp=title, abstract, heading word, drug trade name, original title, device manufacturer, drug manufacturer, device trade name, keyword heading word, floating subheading word, candidate term word]	622862	Advanced	Display Results More *	\Box	
	5	unicomp*.mp. [mp=title, abstract, heading word, drug trade name, original title, device manufacturer, drug manufacturer, device trade name, keyword heading word, floating subheading word, candidate term word]	3342	Advanced	Display Results More +	\Box	
	6	unicond*.mp. [mp=title, abstract, heading word, drug trade name, original title, device manufacturer, drug manufacturer, device trade name, keyword heading word, floating subheading word, candidate term word]	773	Advanced	Display Results More -	\Box	
	7	UKA.mp. [mp=title, abstract, heading word, drug trade name, original title, device manufacturer, drug manufacturer, device trade name, keyword heading word, floating subheading word, candidate term word]	1524	Advanced	Display Results More -	\Box	
	8	high performance.mp. [mp=title, abstract, heading word, drug trade name, original title, device manufacturer, drug manufacturer, device trade name, keyword heading word, floating subheading word, candidate term word]	392045	Advanced	Display Results More *	\Box	
	9	3 or 4 or 5 or 6 or 7 or 8	1027935	Advanced	Display Results More -	\Box	
	10	1 and 2 and 9	62	Advanced	Display Results More 🔻	\Box	
	11	limit 10 to (human and (embase or medline) and yr="2000 -Current")	37	Advanced	Display Results More 🔻	\Box	

PubMed: 7

((((knee) AND (uni OR UKA OR unicomp* OR unicond* OR "high performance")) AND (sigma)) AND (humans[MeSH Terms])) AND (("2000"[Date - Publication] : "3000"[Date - Publication]))

((((knee) AND (uni OR UKA OR unicomp*	$^{\circ}$ OR unicond* OR "high performan $ imes$	Search
Advanced Create alert Create RSS		User Guide
Save Email Send to	Sorted by: Most recent $\downarrow =$	Display options •

7 results

Web of Science: 7

Citation Index – S	ence Citation Index Expanded (SCI-EXPANDED), Social Sciences Citation Index (SSCI), Art cience (BKCI-S), Book Citation Index – Social Sciences & Humanities (BKCI-SSH), Emergin ns (CCR-EXPANDED), Index Chemicus (IC):		•	
Q uni OR UKA OR unio	omp* OR unicond* OR "high performance" (All Fields) and sigma (All Fields) and knee (All Fields) and 2000-2025 (Year P	Analyze Results	Citation Report	Create Alert
∞ Copy query link		_		
Publications	You may also like			

Innex 13th October 2021

Embase: 22

# 🔺	Searches	Results	Туре	Actions	Annotations
1	innex.mp. [mp-title, abstract, heading word, drug trade name, original title, device manufacturer, drug manufacturer, device trade name, keyword heading word, floating subheading word, candidate term word]	26	Advanced	Display Results More *	\Box
2	knee.mp. [mp=title, abstract, heading word, drug trade name, original title, device manufacturer, drug manufacturer, device trade name, keyword heading word, floating subheading word, candidate term word]	249432	Advanced	Display Results More 🔻	\Box
3	1 and 2	24	Advanced	Display Results More -	\Box
4	limit 3 to (human and (embase or medline) and yr="1996 -Current")	22	Advanced	Display Results More -	

PubMed: 8

(((innex) AND (knee)) AND (humans[MeSH Terms])) AND (("1996"[Date - Publication] : "3000"[Date - Publication]))

(((innex)	AND (knee))) AND (huma	ans[MeSH Terms])) AND (("1996"[Date - I	×	Search
Advanced	Create alert	Create RSS			User Guide
Save	Email	Send to	Sorted by: Most recent \downarrow	Di	splay options •
8 results					

8 results

Web of Science: 10

10 results from Science Citation Index Expanded (SCI-EXPANDED), Social Sciences Citation Index (SSCI), Citation Index – Science (BKCI-S), Book Citation Index – Social Sciences & Humanities (BKCI-SSH), Emergi Chemical Reactions (CCR-EXPANDED), Index Chemicus (IC):			,
Q knee (All Fields) and innex (All Fields) and 1996-2025 (Year Published)	Analyze Results	Citation Report	Create Alert
Did you mean? knee (All Fields) and index (All Fields) and 1996-2025 (Year Published) 18,019 results © Copy query link			

Vanguard 14th October 2021

Embase: 211

▼ Search History (5)							
. #		Searches	Results	Туре	Actions	Annotations	
	1	vanguard.mp. [mp=title, abstract, heading word, drug trade name, original title, device manufacturer, drug manufacturer, device trade name, keyword heading word, floating subheading word, candidate term word]	1553	Advanced	Display Results More 🔻	\Box	≜ Contract
	2	knee.mp. [mp=title, abstract, heading word, drug trade name, original title, device manufacturer, drug manufacturer, device trade name, keyword heading word, floating subheading word, candidate term word]	249485	Advanced	Display Results More -	\Box	
	3	1 and 2	255	Advanced	Display Results More -	\Box	
	4	limit 3 to (human and (embase or medline))	211	Advanced	Display Results More -	\Box	
	5	limit 4 to yr="1993 -Current"	211	Advanced	Display Results More *	\Box	

PubMed: 61

(((knee) AND (vanguard)) AND (humans[MeSH Terms])) AND (("1993"[Date - Publication] : "3000"[Date - Publication]))

(((knee) ANI) (vangu	ard)) AND (I	humans[MeSH Terms])) AND (("1993"[Dat	\times	Search
Advanced Cre	ate alert	Create RSS			User Guide
Save Er	mail	Send to	Sorted by: Most recent \downarrow	<u> </u>	Display options

61 results

Web of Science: 77

Citation Index – So	77 results from Science Citation Index Expanded (SCI-EXPANDED), Social Sciences Citation Index (SSCI), Arts & Humanities Citation Index (A&HCI), Book Citation Index – Science (BKCI-S), Book Citation Index – Social Sciences & Humanities (BKCI-SSH), Emerging Sources Citation Index (ESCI), Current Chemical Reactions (CCR-EXPANDED), Index Chemicus (IC):											
Q knee (All Fields) and	ranguard (All Fields) and 1993-2025 (Year Published)	Analyze Results	Citation Report	Create Alert								
🕫 Copy query link												
Publications	You may also like											

Trekking CR 14th October 2021

Embase: 13

▼ Search History (4) View t								
Ο,	# 🔺	Searches	Results	Туре	Actions	Annotations		
	1	trekking.mp. [mp=title, abstract, heading word, drug trade name, original title, device manufacturer, drug manufacturer, device trade name, keyword heading word, floating subheading word, candidate term word]	437	Advanced	Display Results More -	\Box		
	2	knee.mp. [mp=title, abstract, heading word, drug trade name, original title, device manufacturer, drug manufacturer, device trade name, keyword heading word, floating subheading word, candidate term word]	249485	Advanced	Display Results More v	\Box		
	3	1 and 2	17	Advanced	Display Results More -	\Box		
	4	limit 3 to (human and (embase or medline))	13	Advanced	Display Results More 🔻	\Box		

PubMed: 7 ((trekking) AND (knee)) AND (humans[MeSH Terms])

Search	X	e)) AND (humans[MeSH Terms	g) AND (kne	((trekkin
User Guide		Create RSS	Create alert	dvanced
Display options	rted by: Most recent $\downarrow =$	Send to	Email	Save

7 results

Web of Science: 18

	18 results from Science Citation Index Expanded (SCI-EXPANDED), Social Sciences Citation Index (SSCI), Art Citation Index – Science (BKCI-S), Book Citation Index – Social Sciences & Humanities (BKCI-SSH), Emerging Chemical Reactions (CCR-EXPANDED), Index Chemicus (IC):			
	Q knee (All Fields) and trekking (All Fields)	Analyze Results	Citation Report	Create Alert
	∞ Copy query link			
h	ttps://www.webofscience.com/wos/woscc/summary/04743834	-f0f0-4c2	d-b0bd-	

3c4490712c5f-0d1361c5/relevance/1

Nexgen 14th October 2021

Embase: 371

▼ Search History (4) View St						
. #		Searches	Results	Туре	Actions	Annotations
		nexgen.mp. [mp=title, abstract, heading word, drug trade name, original title, device manufacturer, drug manufacturer, device trade name, keyword heading word, floating subheading word, candidate term word]	886	Advanced	Display Results More *	\Box
		knee.mp. [mp=title, abstract, heading word, drug trade name, original title, device manufacturer, drug manufacturer, device trade name, keyword heading word, floating subheading word, candidate term word]	249485	Advanced	Display Results More V	Ç
	3	1 and 2	733	Advanced	Display Results More +	\Box
•	4	limit 3 to (human and (embase or medline) and yr="1985 - 2015")	371	Advanced	Display Results More 🔻	\Box
Save		Remove Combine with: AND OR				

PubMed: 132

(((nexgen) AND (knee)) AND (humans[MeSH Terms])) AND (("1985"[Date - Publication] : "2015"[Date - Publication]))

(((nexgen) AND (knee)) AND (humans	[MeSH Terms])) AND (("1985"[Date $ imes$	Search
Advanced Create alert Create RSS		User Guide
Save Email Send to	Sorted by: Most recent $\downarrow \underline{-}$	Display options

132 results

Web of Science: 113

113 results from Science Citation Index Expanded (SCI-EXPANDED), Social Sciences Citation Index (SSCI), Arts & Humanities Citation Index (A&HCI), Book Citation Index – Science (BKCI-S), Book Citation Index – Social Sciences & Humanities (BKCI-SSH), Emerging Sources Citation Index (ESCI), Current Chemical Reactions (CCR-EXPANDED), Index Chemicus (IC):

Q knee (All Fields) and nexgen (All Fields) and 1985-2015 (Year Published)	Analyze Results	Citation Report	Create Alert
∞ Copy query link			

Optetrak CR 8th December

Embase: 25 ▼ Search History (4) View Saved □ # ▲ Searches Actions Туре 1 optetrak.mp. [mp=title, abstract, heading word, drug trade name, original title, de heading word, floating subheading word, candidate term word] 65 Advanced \Box sults More 2 knee.mp. [mp=title, abstract, heading word, drug trade name, orig word, floating subheading word, candidate term word] 251610 Advanced \Box Display Results More -3 1 and 2 65 \Box Advand Display Results More -4 limit 3 to (human and (embase or medline) and yr="1984 - 2014") 25 Advanced lay Results More 🔻 \Box

PubMed: 14

Advanced	Create alert	Create RSS		User Guid
Save	Email	Send to	Sorted by: Best match	Display options 🛠

((optetrak AND knee) AND (humans[MeSH Terms])) AND (("1984"[Date - Publication] : "2014"[Date - Publication]))

Web of Science: 13

13 results from Science Citation Index Expanded (SCI-EXPANDED), Social Sciences Citation Index (SSCI), Co Science & Humanities (CPCI-SSH), Book Citation Index – Science (BKCI-S), Book Citation Index – Social Scier Sources Citation Index (ESCI), Current Chemical Reactions (CCR-EXPANDED), Index Chemicus (IC):		U	
Q knee (All Fields) and optetrak (All Fields) and 1984-2014 (Year Published)	Analyze Results	Citation Report	Create Alert
Did you mean? knee (All Fields) and optotrak (All Fields) and 1984-2014 (Year Published) 18 results			

ACS unc 17th Dec 2021

Embase: 6

▼ Se	earcl	h History (5)				View S	Saved
0,	# 🔺	Searches	Results	Туре	Actions	Annotations	
	1	ACS.mp. [mp=title, abstract, heading word, drug trade name, original title, device manufacturer, drug manufacturer, device trade name, keyword heading word, floating subheading word, candidate term word]	48419	Advanced	Display Results More 🔻	\Box	≜ Contract
	2	Knee.mp. [mp-title, abstract, heading word, drug trade name, original title, device manufacturer, drug manufacturer, device trade name, keyword heading word, floating subheading word, candidate term word]	251819	Advanced	Display Results More -	\Box	
	3	(UKA or Uni or Unicomp* or Unicond*).mp. [mp=title, abstract, heading word, drug trade name, original title, device manufacturer, drug manufacturer, device trade name, keyword heading word, floating subheading word, candidate term word]	20827	Advanced	Display Results More -	\Box	
	4	1 and 2 and 3	7	Advanced	Display Results More -	\Box	
	5	limit 4 to (human and (embase or medline))	6	Advanced	Display Results More 💌	\Box	

PubMed: 9

(((knee) AND (uni OR UKA OR unicomp* OR unicond*)) AND (ACS)) AND (humans[MeSH Terms])

	User Guide
Save Email Send to	Sorted by: Most recent \downarrow_{-}^{-} Display options $\overset{\circ}{\mathbf{x}}$
) results	\ll $<$ Page 1 of 1 $>$ \gg

7 results from Science Citation Index Expanded (SCI-EXPANDED), Social Sciences Citation Index (SSCI), Arts & Hum Index – Science (BKCI-S), Book Citation Index – Social Sciences & Humanities (BKCI-SSH), Emerging Sources Citatio (CCR-EXPANDED), Index Chemicus (IC):				
Q knee (All Fields) and uni OR UKA OR unicomp* OR unicond* (All Fields) and ACS (All Fields)	Analyze Results	Citation Report	Create Alert	

co Copy query link

Logic Exactech 17th December 2021

Embase: 77

▼ Search History (4) View Savec											
#		Searches	Results	Туре	Actions	Annotations					
		logic.mp. [mp=title, abstract, heading word, drug trade name, original title, device manufacturer, drug manufacturer, device trade name, keyword heading word, floating subheading word, candidate term word]	28529	Advanced	Display Results More *	\Box					
		knee.mp. [mp=title, abstract, heading word, drug trade name, original title, device manufacturer, drug manufacturer, device trade name, keyword heading word, floating subheading word, candidate term word]	251819	Advanced	Display Results More -	\Box					
	3	1 and 2	121	Advanced	Display Results More -	\Box					
	4	limit 3 to (human and (embase or medline) and yr="1999 -Current")	77	Advanced	Display Results More 🕶	\Box					

PubMed: 136

(((logic) AND (knee)) AND (humans[MeSH Terms])) AND (("1999"[Date - Publication] : "3000"[Date - Publication]))

(((logic)	AND (knee)) AND (humans[Me	SH Terms])) AND (("1999"[Date -	$F \times$	Search	1
Advanced	Create alert	Create RSS			User G	uide
Save	Email	Send to	Sorted by: Most recent \downarrow_{-}^{-}	Disp	olay options	¢ •
136 results	3		巛 🤇 Page 🛛	1	of 2 〉	»
eb of Scie	ence: 78					
ation Index – Sci		ok Citation Index – Social Sci), Social Sciences Citation Index (SSCI), Arts & Hum ences & Humanities (BKCI-SSH), Emerging Sources		••••••	
knee (All Fields) and lo	ogic (All Fields) and 1999-2	025 (Year Published)		Analyze Results	Citation Report	Create Ale
opy query link Publications	You may also like					

LCS complete 18th December 2021

Embaco

v S	Searc	h History (6)				View S	Saved
	# 🔺	Searches	Results	Туре	Actions	Annotations	
	1	(LCS and complete).mp. [mp=ttile, abstract, heading word, drug trade name, original title, device manufacturer, drug manufacturer, device trade name, keyword heading word, floating subheading word, candidate term word]	278	Advanced	Display Results More -	\Box	Contract
	2	("Low Contact Stress" and complete).mp. [mp=title, abstract, heading word, drug trade name, original title, device manufacturer, drug manufacturer, device trade name, keyword heading word, floating subheading word, candidate term word]	20	Advanced	Display Results More -	\Box	
	3	1 or 2	285	Advanced	Display Results More *	\Box	
	4	knee.mp. [mp=title, abstract, heading word, drug trade name, original title, device manufacturer, drug manufacturer, device trade name, keyword heading word, floating subheading word, candidate term word]	251829	Advanced	Display Results More -	\Box	
	5	3 and 4	54	Advanced	Display Results More *	\Box	
	6	limit 5 to (human and (embase or medline) and yr="1996 -Current")	48	Advanced	Display Results More -	\Box	

PubMed: 18

((((LCS AND complete) OR ("Low contact stress" AND complete)) AND (knee)) AND (humans[MeSH Terms])) AND (("1996"[Date - Publication] : "3000"[Date - Publication]))

((((LCS AND Complete) OR (LOW CONta	act stress" AND complete)) AND (kr $ imes$ Search
dvanced Create alert Create RSS	User Guide
Save Email Send to	Sorted by: Most recent \downarrow_{-}^{-} Display options 🇱 \bullet
18 results	\ll $<$ Page 1 of 1 $>$ \gg
/eb of Science: 22	
2 results from Science Citation Index Expanded (SCI_EVDAN	NDED), Social Sciences Citation Index (SSCI), Arts & Humanities Citation Index (A&HCI), B
	al Sciences & Humanities (BKCI-SSH), Emerging Sources Citation Index (ESCI), Current C

Appendix III: List of data items that were collected

Devices

The following information will be included for each device included in the study.

- Name of device
- Manufacturer
- Implant reference number, if available
- Date of CE approval
- Date of FDA approval
- Date of first use (ODEP)

Procedure:

For knee arthroplasty:

- Stability: Cruciate ligament preserved (yes/no), Medial Pivot design, other or not recorded
- Mobility: fixed bearing /mobile bearing/ or not recorded
- Fixation (all cemented/all uncemented/other) or not recorded
- Patella resurfaced (yes/no) or not recorded

For to hip arthroplasty:

- Fixation of stem/cup (cemented yes/no) or not recorded
- Type of bearing surface or not recorded

Associated stem/cup (free text)

Fixation associated (free text)

- Type of bearing or not recorded (yes/no)

Papers

This section details the data that will be extracted from each paper identified in our literature search. We will not contact authors of papers for additional information not present in the papers because we are interested in assessing the published evidence rather than evidence that may have been generated but is not published.

Meta-data:

- First author
- Date of publication (first available online if available)
- Date publication first available
- Submission (or publication) before /after CE mark date
- Submission (or publication) before /after FDA approval date
- Journal
- Study location(s) (continent)
- First and last year of recruitment

Objective (free text, copied from paper) Key finding (free text, copied from paper)

Study characteristics

- Study type (cohort, registry-based cohort, case control, randomised controlled trial, case series or reports)
- Retrospective, prospective, both elements
- Population-based or specific population (e.g. young patients only)
- Real-world or experimental setting
- Comparative study (yes/no)
- Which comparison implant/group (e.g. established vs. new)
- Study aim (superiority/non-inferiority)
- Randomisation (yes/no)
- Blinding (select from: participant, investigator, outcome assessor)
- Type of RCT (registry-nested, other)
- Clinical trial registration ID provided (yes/no)

Patient characteristics

- Number in study
- Number in device in question arm
- Age (mean/median)
- Women (%)
- Diagnostic (% primary OA)

Investigators and sponsors:

- Author affiliations (academic, industry, mix)

Outcomes reported:

- All-cause revision as outcome (yes/no)
 - Revision rate at x years (upper CI, lower CI)
- Imaging (yes/no) if yes, which method
 - Radiograph
 - CT
 - MRI
 - EOS
 - RSA
 - Migration (yes/no)
 - Osteolysis (yes/no)
 - o Other (yes/no)
 - Patient reported outcome measures (yes/no)
 - Oxford knee score (yes/no)
 - Knee Injury and Osteoarthritis Outcome Score (KOOS) (yes/no)
 - Oxford hip score (yes/no)
 - Hip disability and osteoarthritis outcome score (HOOS) (yes/no)
 - WOMAC (yes/no)
 - o EQ-5D (yes/no)
 - o SF-36/SF-12 (yes/no)
- Performance (yes/no)
 - o Gait (yes/no)
 - Flexion (yes/no)
 - Posterior stability (yes/no)

o Other (yes/no)

Are analyses stratified or outcomes presented by gender (yes/no) Are analyses stratified or outcomes presented by age (yes/no)

Safety:

- Did paper report safety concerns? (yes/potential/no) if yes, which:
 - o Higher revision rate
 - o Imaging abnormality
 - o Inferior clinical results
 - o PROMS
 - o Biomechanical

Safety concern reported in which section of paper (e.g. abstract, discussion)

We will also record

- Mean and max. length of follow-up
- Adverse events/complications
 - Infection (N and %)
 - Dislocation (N and %)
 - Fracture (N and %)
 - Thromboembolic event (N and %)
 - Myocardial infarction (N and %)
- Mortality (N and %)

Risk of bias

Attrition

- Lost to follow-up (N and % [per group if comparative])
 - Reasons for loss mentioned yes/no

Information bias

- Exposure identification = Procedure (see above) details provided yes/no
- Outcome definition provided yes/no
- Response rate PROs (see above)

Selection bias in observational comparative studies (for RCTs bias assessed above)

- Measures used to reduce bias yes/no and which: Adjustment/Restriction/Matching

All-cause revision

The following will be extracted per device:

- Number of devices included
- Total number of observed events
- Timing of measurement (all time points available)
- Point estimates (cumulative incidence of revision or cumulative survival)
- Confidence intervals

Product Type	Product	Specific device (if applicable)	N publications included	Manufac turer	CE mark date	Notes	FDA approval date	FDA pathway	Link to FDA report 1	Link to FDA report 2 /Comment	Predicates indicated to FDA
Hip Stem	Accolade II		12	Stryker	2012	From ODEP	2011	510(k) premarket notification	https://www.accessda ta.fda.gov/cdrh_docs/ pdf10/K103479.pdf		 Accolade TMZF hip stem Restoration modular hip stem
Hip Stem	QUADRA H	Quadra H	7	Medacta	2003	From ODEP	2008	510(k) premarket notification	https://fda.report/PM N/K082792/8/K08279 2.pdf	https://www.accessdata .fda.gov/cdrh_docs/pdf 7/K072857.pdf	 Medacta Total Hip Prosthesis - Quadra S femoral stems, K072857, cleared on Feb. 4, 2008 Predicate devices Quadra S: SL- PLUS® and SLR-PLUS® Stems, Plus K001942 Orthopedics AG SL- PLUS® Lateralized Stem, Plus orthopedics K021178 AG
Hip Stem	Filler 3ND		1	Biotechn i	1997 / 2020	From ODEP	Not found				
Hip Stem	COLLO-MIS		2	LimaCor porate	2008	From ODEP	Not found				
Hip Stem	C-Stem AMT Total Hip System		2	DePuy Synthes	2005	From ODEP	2004	510(k) premarket notification	https://www.accessda ta.fda.gov/cdrh_docs/ pdf4/K042959.pdf		 C-stem (149829 18) cleared October 12, 1998 Titan hip (KO001991) cleared August 31, 2000
Hip Stem	BiContact Cementless		8	Braun	1988	From ODEP	Not found				

Hip Stem	Avenir	Avenir Muller	4	Zimmer Biomet		From ODEP	2013	510(k) premarket notification	https://www.accessda ta.fda.gov/cdrh_docs/ pdf12/K123392.pdf	 Corail AMTTM Hip Prosthesis, manufactured by DePuy Orthopaedics Inc, K042992, cleared February 11, 2005 Zimmer[®] J'orolock MIS Stem, manufactured by Zimmer Inc, K07 1723, cleared March 03, 2008 Predicate cemented stem: MS- 30[®]) Hip Prosthesis, manufactured by Zimmer GmbH, *K993043, cleared December 2, 1999
Hip Stem	Alloclassic Zweymuller SL		19	Zimmer Biomet	1986	From ODEP	2003	510(k) premarket notification	https://www.accessda ta.fda.gov/cdrh_docs/ pdf3/K030373.pdf	ZweymuellerTMSL Femoral Stem (ref. K96210)
Hip Stem	MiniHip		8		2008	From ODEP	2010	510(k) premarket notification	https://www.accessda ta.fda.gov/cdrh_docs/ pdf8/K083312.pdf	 a. Howmedica Osteonics Secur-Fit Max Hip and Secure-Fit Plus Max Hip Stems (KO5 1738) b. Aesculap Implant Systems NMetha Short Stem Hip System (K080584) c. Zimmer MAYO Conservative Hip Prosthesis (K030733) d. Smith & Nephew MIS Hip Stem (K0724 17)
Hip stem	Stelia stem		0	Stemcup medical product	2020	From website https://ste mcup.ch/w Assets/docs /zertifikate/ 305160_en_ 30816_eg_II o_apx_20.p df				

Hip Cup	Versafit CC Trio	8	Medacta	2004	From ODEP	2011	510(k) premarket notification	https://www.accessda ta.fda.gov/cdrh_docs/ pdf10/K103352.pdf	 K993082 Exactech AcuMatchTM Integrated HipSystem A-Series Porous Coated Acetabular Component K050262 U2 Acetabular Component K083 116 Versafitcup@ Double Mobility Acetabular Family, Medacta K092265 Versafitcupt Double Mobility HighCross®UHMWPE Liners, Medacta International K09 1069 Medacta Bone Screws, Medacta International K003758 Allofit Acetabular Cup, Zimmer
Hip Cup	RM pressfit Vitamys	8	Mathys	2009	From ODEP	Not found			
Hip Cup	POLARCUP ™ Cemented	3	Smith & Nephew	2000	From ODEP	2007	510(k) premarket notification	https://www.accessda ta.fda.gov/cdrh_docs/ pdf7/K070278.pdf	Biomet [®] Tni-Polar Systems, K991990
Hip Cup	Plasmacup SC	9	Braun	1997	From ODEP	Not found			
Hip Cup	IP X-LINKed acetabular cup	0	Waldem ar Link	2010	From ODEP	Not found			
Hip Cup	Exceed ABT Cup	4	Zimmer Biomet	2006	From ODEP	Not found			

Hip Cup	EcoFit Cementless	EcoFit cementless cpTi coated	0	Implantc ast			2017	510(k) premarket notification	https://www.accessda ta.fda.gov/cdrh_docs/ pdf16/K163577.pdf	Biomet Taperloc® Complete (K101086, K103755) · Zimmer® M/L Taper Hip Prosthesis (K032726) · Biomet Taperloc® Complete Size 4mm and XR 123° (K120030) · Biomet Taperloc® Complete Microplasty System (K110400) · Zimmer Continuum™ and Trilogy® Integrated Taper (IT) Acetabular Systems (K091508) · Aesculap Excia Total Hip System - Plasmacup SC (K042344) and Plasmacup NSC (K061699) · Theken Companies iNSitu Total Hip System (K161184) · Smith & Nephew REFLECTION ACETABULAR COMPONENT (K932755, K022556) · Zimmer BIOLOX® Delta Ceramic Femoral Head (K071535, K130899) · Zimmer VerSys® Fiber Hip Prosthesis (K061786, K964769) · Total Joint Orthopedics Klassic HD Hip System (K143407)
Hip Cup	Cenator		0	Corin	1992	From ODEP	1993	510(k) premarket notification	https://fda.report/PM N/K925866	
Hip Cup	aneXys		0	Mathys	2015	From ODEP	Not found			

	ANA.NOVA	 2	Implante	2004	from Kaipel	Not			
	cup	2	C	2004		found			
	cup		C		A, Bachl S,	lound			
					et al.				
					Migration				
					characteristi				
					cs and early				
					clinical				
					results of a				
					novel-				
					finned				
					press-fit				
					acetabular				
					cup. WIENER				
					KLINISCHE				
					WOCHENSC				
					HRIFT				
					2014;126(7-				
					8):208-11. doi:				
đ					10.1007/s00				
2					508-013-				
Hip Cup					0488-y				
	ACS Unc,	0	implantc	No		2020	510(k)	https://www.accessda	Biomet Repicci II [®] Unicondylar Knee
	Unicondylar	0	ast	date		2020	premarket	ta.fda.gov/cdrh_docs/	(K063515) Bodycad
	officeriayiai		GmbH	foun			notification	pdf20/K203341.pdf	Unicompartmental Knee System
			GIIIDII	d			notification	puizo/ ((2000+1.pu)	(K163700, K181302) Medacta GMK [®]
				u					UNI (K161741) Zimmer
e G									Unicompartmental Knee System
knee									(K033363)
	balanSys CR	4	Mathys	1998	First date of				
					use:	found			
					https://ww				
					w.odep.org.				
					uk/product/				
					balansys-cr-				
					cem-fixed-				
knee					std-pe-				
¥					domed-pat/				

	Innex	0	Zimmer	2006	https://ww	Not				
	Gender	-	Biomet		w.annualre	found				
					ports.com/					
					HostedData					
					/AnnualRep					
					ortArchive/z					
knee					/NYSE_ZBH					
X					_2006.pdf					
	LCS	10	DePuy	2006	https://ww	2011	Pre-market		Original LCS knee from	
	Complete		Synthes		<u>w.healio.co</u>		approval	ta.fda.gov/scripts/cdrh		
					m/news/ort		(P830055)	/cfdocs/cfpma/pma.cf	https://www.accessdata	
					hopedics/20			m?id=P830055S115	.fda.gov/scripts/cdrh/cf	
					<u>120331/evo</u>				docs/cfpma/pma.cfm?id	
					lution-of-				=P830055	
					<u>the-low-</u>					
					contact-					
					stress-lcs-					
					<u>complete-</u>					
					<u>knee-</u>					
					<u>system + in</u> LCS					
					complete					
					document					
knee					have more					
돌					jusitifcation					
	Logic PS	4	Exactech	2009	https://ww	2011	510(k)	https://www.accessda		K093360 Optetrak Logic Total Knee
					w.exac.com		premarket	ta.fda.gov/cdrh_docs/		System Exactech, Inc
					/wp-		notification	pdf11/K110547.pdf		
					content/upl					
					oads/2020/					
					07/712-25-					
					40_RevA_Lo					
0					gic_Design_					
knee					Rationale.p					
×					df					

knee	NexGen CR	18	Zimmer Biomet	1995	https://inve stor.zimmer biomet.com /news-and- events/new s/2015/27- 03-2015- 191939725	1995	510(k) premarket notification	https://www.accessda ta.fda.gov/scripts/cdrh /cfdocs/cfpmn/pmn.cf m?ID=K946150	Not available in document
knee	Optetrak CR	0	Exactech	1994	https://ww w.exac.com /wp- content/upl oads/2020/ 07/712-25- 40 RevA Lo gic Design Rationale.p df	1995	510(k) premarket notification	https://www.accessda ta.fda.gov/scripts/cdrh /cfdocs/cfpmn/pmn.cf m?ID=K932690	Not available in document
knee	Sigma High Performanc e Partial Knee	3	DePuy Synthes	2010	https://pub med.ncbi.nl m.nih.gov/2 9147743/	2020	510(k) premarket notification	https://www.accessda ta.fda.gov/cdrh_docs/ pdf19/K193549.pdf	K070849 DEPUY GCK (SIGMA HP Partial) FEMORAL AND TIBIAL COMPONENTS K070267 DEPUY GCK (SIGMA HP Partial) TIBIAL COMPONENTS K061648 DEPUY GRADUATED COMPARTMENTAL KNEE (GCK) (SIGMA HP Partial) K101433 DEPUY ATTUNE KNEE SYSTEM
knee	TREKKING CR	2	SAMO	No date foun d		Not found			

	Vanguard	13	Zimmer	2003	https://ww	2004	510(k)	https://www.accessda	Maxim [®] Accel Knee	AGO [®] Total Knee System Knee
	CR		Biomet		w.prnewswi		premarket	ta.fda.gov/cdrh_docs/	System also known as	(K833921, K91 2245), Ascent"~ Total
					re.com/new		notification	pdf3/K033489.pdf	the Vanguard Knee	Knee System (K982869, K994326),
					<u>S-</u>				System	Maxim [®] Complete Knee System
					<u>releases/zi</u>					(K9151 32), Maxim [®] Accel Knee
					<u>mmer-</u>					System (Vanguard) (K023546),
					biomet-					Trabecular Metal Tibial and Patellar
					launches-					Components for the NexGen Knee
					vanguard-					System (K031462), Genesis 11 Total
					individualize					Knee System (K030612), Profix Total
					<u>d-design-</u>					Knee System (K030623)
					<u>knee-</u>					
					<u>replacemen</u>					
a					<u>t-</u>					
knee					<u>300330835.</u>					
×					<u>html</u>					