1 2 3	A survey of patient and public perceptions and awareness of SARS-CoV-2-related risks among participants in India and South Africa
4 5	Short Title: Perceptions and awareness of SARS-CoV-2-related risks
6 7 8 9	Oluchi Mbamalu ^{1*} , Surya Surendran ^{2#} , Vrinda Nampoothiri ³ , Candice Bonaconsa ¹ , Fabia Edathadathil ³ , Nina Zhu ⁴ , Vanessa Carter ⁵ , Helen Lambert ⁶ , Carolyn Tarrant ⁷ , Raheelah Ahmad ^{4,8} , Adrian Brink ⁹ , Ebrahim Steenkamp ¹⁰ , Alison Holmes ⁴ , Sanjeev Singh ³ , Esmita Charani ^{1,4} , Marc Mendelson ¹
10 11 12	 ¹ Division of Infectious Diseases & HIV Medicine, Department of Medicine, Groote Schuur Hospital, University of Cape Town, Cape Town, South Africa. ² Health Systems and Equity, The George Institute for Global Health, New Delhi, India.
13 14 15	 ³ Department of Infection Control and Epidemiology, Amrita Institute of Medical Sciences, Amrita Vishwa Vidyapeetham, Kochi – Kerala, India. ⁴ National Institute for Health Research, Health Protection Research Unit in Healthcare Associated
15 16 17	Infections and Antimicrobial Resistance, Department of Medicine, Imperial College London, London, United Kingdom.
18 19 20	 ⁵ Health Communication and Social Media, Johannesburg, South Africa. ⁶ Department of Population Health Sciences, Bristol Medical School, University of Bristol, Bristol, United Kingdom.
21 22 23	 ⁷ Department of Health Sciences, University of Leicester, Leicester, United Kingdom. ⁸ Division of Health Services Research and Management, School of Health Sciences, City, University of London, United Kingdom.
24 25	⁹ Division of Medical Microbiology, Faculty of Health Sciences, National Health Laboratory Service, Groote Schuur Hospital, University of Cape Town, South Africa.
26 27 28	¹⁰ Statistical Consulting Unit, Department of Statistical Sciences, University of Cape Town, South Africa.
29 30	* Corresponding author Oluchi Mbamalu
31 32	Division of Infectious Diseases & HIV Medicine Department of Medicine
33 34	University of Cape Town G26/68 Groote Schuur Hospital Observatory,7925
35 36	Cape Town, South Africa Tel: +27 79 794 9346
37 38	Email: <u>oluchi.mbamalu@uct.ac.za</u>
39	Alternative corresponding author
40	Marc Mendelson
41	Division of Infectious Diseases & HIV Medicine
42	Department of Medicine
43	University of Cape Town
44 45	G26/68 Groote Schuur Hospital Observatory,7925 Cape Town, South Africa
43 46	Tel: +27 79 794 9346
40 47	Email: <u>marc.mendelson@uct.ac.za</u>
48	
49	
50	[#] This research was conducted when the author was affiliated with the Department of Infection
51	COTE: Jhis mere pinternation by seen that has trained of the off the bar strained of the bar strain the bar strain the bar strained of the bar str

– Kerala, India.

53 ABSTRACT

A cross-sectional survey was performed among the adult population of participating countries, India and South Africa. The purpose of this study was to explore perceptions and awareness of SARS-CoV-2-related risks in the relevant countries. The main outcome measures were the proportion of participants aware of SARS-CoV-2, and their perception of infection risks.

59 Self-administered questionnaires were used to collect data via a web- and paper-based survey 60 over three months. For data capturing, Microsoft Excel was employed, and descriptive 61 statistics used for presenting data. Pearson's Chi-squared test was used to assess 62 relationships between variables, and a p-value less than 0.05 was considered significant.

There were 844 respondents (India: n=660, South Africa: n=184; response rate 87.6%), with a 63 61.1% vs 38.3% female to male ratio. Post-high-school or university education was the lowest 64 65 qualification reported by most respondents in India (77.3%) and South Africa (79.3%). Sources 66 of information about the pandemic were usually media and journal publications (73.2%), social media (64.6%), family and friends (47.7%) and government websites (46.2%). Most 67 respondents correctly identified infection prevention measures (such as physical distancing, 68 mask use), with 90.0% reporting improved hand hygiene practices since the pandemic. 69 70 Hesitancy or refusal to accept the SARS-CoV-2 vaccine was reported among 17.9% and 50.9% of respondents in India and South Africa, respectively. Reasons cited included rushed vaccine 71 development and the futility of vaccines for what respondents considered a self-limiting flu-72 like illness. 73

Respondents identified public health promotion measures for SARS-CoV-2. Reported
 hesitancy to the up-take of SARS-CoV-2 vaccines was much higher in South Africa. Vaccination
 campaigns should consider robust public engagement and contextually fit communication

77	strategies with multimodal, participatory online and offline initiatives to address public
78	concerns, specifically towards vaccines developed for this pandemic and general vaccine
79	hesitancy.
80	Key words: Awareness, Infection prevention, Perception, COVID-19, Vaccination
81	
82	
83	
84	
85	
86	
87	
88	
89	
90	
91	
92	
93	
94	
95	
96	
97	
98	
99	
100	

101 INTRODUCTION

102 The SARS-CoV-2 pandemic has highlighted the importance of infection prevention at individual and community levels. The World Health Organization (WHO) has indicated that for 103 public health infection prevention measures to be successful, all members of society 104 105 (communities and professional groups included) should be fully engaged [1]. These measures include but are not limited to physical distancing, masking, hand hygiene, avoiding poorly 106 ventilated indoor spaces, and isolation/guarantine if infected or exposed. For efficient buy-in 107 108 and contribution to these measures, individuals should understand the risks, mode of viral transmission, and consequences of infection. As such, the success of infection prevention 109 measures depends on individual and community-level awareness and the adoption of 110 111 infection prevention behaviours, which in turn depends on their perceptions and cognizance of risk. 112

While effective public engagement has been highlighted as key to gaining buy-in [2-4], 113 additional research is needed to explore public awareness, perceptions and behaviours about 114 SARS-CoV-2 and how these may influence adherence to public health measures, especially in 115 low- and middle-income countries (LMIC). India (lower-middle-income) and South Africa 116 (upper-middle-income) [5] are countries with emerging economies where the SARS-CoV-2 117 118 pandemic has had a significant impact [6]. Redeploying the capacity within an existing research collaboration across participating sites in these two countries [7, 8], we investigated 119 the public's perceptions and awareness of SARS-CoV-2-related risks and infection prevention 120 121 practices through analysis of data contributed by participants across the two countries.

- 123
- 124

125 METHODS

126 Study design

- 127 We conducted a cross-sectional web- and paper-based survey. Data were collected using a
- self-administered questionnaire. Any adult member (over 18 years old) of the public, who
- 129 provided informed consent before participation, was eligible to participate.
- 130

131 Study development

132 The study development followed the STROBE cross-sectional reporting guidelines [9], as

133 shown in Table 1 under Supporting Information.

134

135 **Table 1 (Supporting Information):** Reporting Checklist for cross-sectional study

136

The research team – made up of pharmacists, physicians, nurses, social scientists, patient 137 138 advocate and public engagement specialist, and quantitative data analysts – designed a 42question survey to elicit information on the public's knowledge, perceptions and awareness 139 140 of SARS-CoV-2 infection risks. The 4-part survey included participant demographics, general knowledge of SARS-CoV-2, perceived risks and barriers, and self-efficacy. In South Africa, 141 survey questions and participant information leaflets were translated into IsiZulu, IsiXhosa 142 143 and Afrikaans languages, whereas in India, the paper-based survey was translated into Malayalam for local distribution. The survey was piloted with members of the public, and 144 relevant revisions were made before dissemination. 145

146 Study settings and participant recruitment

- 147 The survey was open for participation by any member of the public over a 3-month duration.
- 148 Voluntary response sampling was utilized. All invited individuals received participant
- 149 information leaflets, and those willing to participate had to provide informed consent before
- 150 commencing the survey. Participation was voluntary across both countries.
- 151 In South Africa, the survey was available online in three languages IsiXhosa, Afrikaans and
- 152 English. In India, the survey was available online in the English language, and in the paper
- 153 format in two languages, English and Malayalam.

154

155 Data collection

Data collection took place from 15 September to 15 December 2020 and coincided with the first wave of the SARS-CoV-2 pandemic in India and the beginning of the second wave in South Africa. In South Africa, the survey was available online *via* Qualtric. In India, in addition to the online platform in English, paper surveys (in English and Malayalam) were also distributed among participants (patients, patient carers and/or visitors) at the study site (hospital) in Kerala.

162

163 **Ethics Statement**

- 164 The study was approved by the relevant human research ethics committees at the Amrita
- 165 Institute of Health Sciences, Kerala, India (Ref: IRB-AIMS-2020-232) and the University of Cape
- 166 Town, South Africa (Ref: 311/2020). Formal consent was obtained prior to participation in the
- 167 survey. For the online and paper versions of the survey, consent was indicated by the
- 168 participant ticking the relevant box for consent on the survey form.

169 Statistical analysis

170 Data from participants who completed the paper-based format were captured in a Microsoft (MS) Excel file and codes assigned, while data of participants who completed the online form 171 were exported to MS Excel. The data from the paper-based and online versions of the survey 172 were cleaned and combined. 173 174 Descriptive statistics were used to report participant characteristics and survey responses. 175 The underlying outcomes were awareness of the pandemic, perceived threats and barriers, and self-efficacy. Responses were captured as categorical variables, reported as percentages 176 of received feedback for each item of interest (missing data were excluded) or, where 177 possible, data were scaled from strongly agree to strongly disagree. Pearson's Chi-squared 178 179 test was used to assess relationships between variables, and p < 0.05 was considered statistically significant. 180

181

182 **RESULTS**

183 Participant demographics

There was a total of 844 respondents (660 participants from India and 184 participants from 184 South Africa). There were 318 respondents to the online survey and 342 patients or patient 185 186 carer respondents to the paper survey in India. The response rate for the online survey was 187 87.6% (502/573), calculated as the ratio of participants who clicked on the survey link versus those who commenced participation. The response rate for the paper version of the survey 188 could not be estimated, as respondents returned a higher number of the completed survey 189 forms than the initial number disseminated, indicating the forms had been copied and shared 190 more widely. 191

There were more female (515/844, 61.0%) than male (323/844, 38.3%) respondents (Table 1). Three entries for age were excluded (one was invalid with two selections and two were missing), resulting in a total response of 657 for age entries. Most of the respondents in India and South Africa were in the 20-29-year (310; [n=657] 47.2%) and 40-49-year (57; 31.0%) age groups, respectively.

197 **Table 1** Self-reported respondent demographics

Characteristic	India	South Africa	Total
	n (%)	n (%)	n (%)
Country of residence	660 (78.2)	184 (21.8)	844 (100)
Gender	(n=660)	(n=184)	(n=844)
Male	285 (43.2)	38 (20.7)	323 (38.3)
Female	369 (55.9)	146 (79.3)	515 (61.1)
Prefer not to say	5 (0.8)	0	5 (0.6)
Missing	1 (0.2)	0	0
Age	n = 657 (%)	n = 184 (%)	n = 841 (%)
Younger than 20 years	41 (6.2)	7 (3.8)	48 (5.7)
20 to 29 years	657 (47.2)	14 (7.6)	324 (38.5)
30 to 39 years	133 (20.2)	21 (11.4)	154 (18.3)
40 to 49 years	82 (12.5)	57 (31.0)	139 (16.5)
50 to 59 years	49 (7.5)	49 (26.6)	98 (11.7)
60 to 69 years	30 (4.6)	27 (14.7)	57 (6.8)
70 years and older	12 (1.8)	9 (4.9)	21 (2.5)
Regular water supply	n = 650 (%)	n = 176 (%)	n = 826 (%)
Yes	560 (86.2)	172 (97.7)	732 (88.6)
No	90 (13.8)	4 (2.3)	94 (11.4)
Education	$m = C \Gamma 2 (0/)$		
	n = 653 (%)	n = 175 (%)	n = 828 (%)
Primary schooling	n = 653 (%) 28 (4.3)	n = 1/5 (%) 1 (0.5)	n = 828 (%) 29 (3.5)
Primary schooling Secondary schooling			
	28 (4.3)	1 (0.5)	29 (3.5)
Secondary schooling	28 (4.3) 113 (17.3)	1 (0.5) 25 (13.6)	29 (3.5) 138 (16.7)
Secondary schooling Post-high school	28 (4.3) 113 (17.3) 291 (44.6)	1 (0.5) 25 (13.6) 96 (52.2)	29 (3.5) 138 (16.7) 387 (46.7)
Secondary schooling Post-high school Post-graduate degree	28 (4.3) 113 (17.3) 291 (44.6) 219 (33.5)	1 (0.5) 25 (13.6) 96 (52.2) 50 (27.2)	29 (3.5) 138 (16.7) 387 (46.7) 269 (32.5)
Secondary schooling Post-high school Post-graduate degree Other	28 (4.3) 113 (17.3) 291 (44.6) 219 (33.5) 2 (0.3)	1 (0.5) 25 (13.6) 96 (52.2) 50 (27.2) 3 (1.6)	29 (3.5) 138 (16.7) 387 (46.7) 269 (32.5) 5 (0.6)
Secondary schooling Post-high school Post-graduate degree Other Employment	28 (4.3) 113 (17.3) 291 (44.6) 219 (33.5) 2 (0.3) n = 633 (%)	1 (0.5) 25 (13.6) 96 (52.2) 50 (27.2) 3 (1.6) n = 166 (%)	29 (3.5) 138 (16.7) 387 (46.7) 269 (32.5) 5 (0.6) n = 799 (%)
Secondary schooling Post-high school Post-graduate degree Other Employment Student	28 (4.3) 113 (17.3) 291 (44.6) 219 (33.5) 2 (0.3) n = 633 (%) 135 (21.3)	1 (0.5) 25 (13.6) 96 (52.2) 50 (27.2) 3 (1.6) n = 166 (%) 5 (3.0)	29 (3.5) 138 (16.7) 387 (46.7) 269 (32.5) 5 (0.6) n = 799 (%) 140 (17.5)
Secondary schooling Post-high school Post-graduate degree Other Employment Student Employed, part time	28 (4.3) 113 (17.3) 291 (44.6) 219 (33.5) 2 (0.3) n = 633 (%) 135 (21.3) 35 (5.5)	1 (0.5) 25 (13.6) 96 (52.2) 50 (27.2) 3 (1.6) n = 166 (%) 5 (3.0) 11 (6.6)	29 (3.5) 138 (16.7) 387 (46.7) 269 (32.5) 5 (0.6) n = 799 (%) 140 (17.5) 46 (5.8)
Secondary schooling Post-high school Post-graduate degree Other Employment Student Employed, part time Employed, full time	28 (4.3) 113 (17.3) 291 (44.6) 219 (33.5) 2 (0.3) n = 633 (%) 135 (21.3) 35 (5.5) 249 (39.3)	1 (0.5) 25 (13.6) 96 (52.2) 50 (27.2) 3 (1.6) n = 166 (%) 5 (3.0) 11 (6.6) 62 (37.3)	29 (3.5) 138 (16.7) 387 (46.7) 269 (32.5) 5 (0.6) n = 799 (%) 140 (17.5) 46 (5.8) 311 (38.9)

Unemployed	122 (19.3)	13 (7.8)	135 (16.9)
Other	10 (1.6)	1 (0.6)	11 (1.4)

198

The percentage of student respondents was higher in India (21.3%, 135/633) than South
Africa (3.0%, 5/166). Unemployment was higher among respondents in India (19.3%,
122/163) than in South Africa (7.8%, 13/166), while there were more self-employed (30.1%,
50/166) and retired (11.4%, 19/166) respondents in South Africa.

204 Knowledge and concerns of SARS-CoV-2 transmission and infection

205 Reported sources of SARS-CoV-2 information, completed by 652 and 172 participants in India

and South Africa, respectively, are shown in Figures 1a and 1b. Media and journal publications

207 were the most common sources of information, along with social media, family and friends,

and government websites. On social media across both countries, Facebook[®], WhatsApp[®]

and YouTube[®] were the most frequently used sites for information about the pandemic.

210

Figure 1a Respondents' sources of SARS-CoV-2 information (traditional and social media) in India (n=652)
 Figure 1b Respondents' sources of SARS-CoV-2 information (traditional and social media) in South Africa (n=172)

In Table 2, the respondents' knowledge of SARS-CoV-2 transmission routes, infection course
and prevention/management options is summarised. The primary route of SARS-CoV-2
transmission identified was nasal/oral droplets, airborne particles, and infected body fluids.
More than half of the respondents also demonstrated knowledge of SARS-CoV-2 incubation
and symptom manifestation, quarantine objectives, and general duration of isolation for
infected patients.

223 Table 2

Respondent's knowledge and experiences of the pandemic

Knowledge of SARS-CoV-2	India	Response (%) South Africa	Total
Major routes of transmission			
Infected bodily fluids	426/516 (82.6)	55/119 (46.2)	481/635 (75.7)
Nasal or oral droplets	555/591 (93.9)	158/165 (95.8)	713/756 (94.3)
Airborne	352/458 (76.9)	114/147 (77.6)	466/605 (77.0)
Foodborne	113/328 (34.5)	9/101 (8.9)	122/429 (28.4)
Waterborne	119/322 (37.0)	5/98 (5.1)	124/420 (29.5)
Other (please specify)	11/60 (18.3)	5/ 25 (20.0)	16/85 (18.8)
Time to symptom onset	n = 626 (%)	n = 171 (%)	n = 797 (%)
Immediately – there is no delay	42 (6.7)	1 (0.6)	43 (5.4)
0 to 2 weeks	448 (71.6)	152 (88.9)	600 (75.3)
2 to 4 weeks	80 (12.8)		92 (11.5)
		12 (7.0)	
Over 4 weeks	10 (1.6)	2 (1.2)	12 (1.5)
I don't know	35 (5.6)	4 (2.3)	39 (4.9)
Multiple entries	11 (1.8)	0	11 (1.4)
Perceived reason for quarantine of SARS- CoV-2-positive individuals	n = 625 (%)	n = 171 (%)	n = 796 (%)
To help them get better	22 (3.5)	0	22 (2.8)
To prevent them from infecting others	430 (68.8)	124 (72.5)	554 (69.6)
There is no good reason for that	3 (0.5)	12 (7.0)	15 (1.9)
Other, please specify	1 (0.2)	2 (1.2)	3 (0.4)
I don't know	9 (1.4)	0	9 (1.1)
Multiple entries	159 (25.4)	33 (19.3)	192 (24.1)
Duration of isolation (if not admitted to a healthcare facility)	n = 625 (%)	n = 171 (%)	n = 796 (%)
As soon as coughing stops	5 (0.8)	0	5 (0.6)
10 to 14 days after symptoms first started	314 (50.0)	136 (79.5)	450 (56.5)
As soon as they feel better	36 (5.7)	3 (1.8)	39 (4.9)
21 days after symptoms stop	110 (17.5)	9 (5.3)	119 (14.9)
For asymptomatic cases: as advised by	110 (17.5)	5 (5.5)	115 (14.5)
healthcare guidelines	61 (9.7)	10 (5.8)	71 (8.9)
They do not need to be isolated	3 (0.5)	9 (5.3)	12 (1.5)
I don't know	28 (4.5)	4 (2.3)	32 (4.0)
Multiple entries	71 (11.3)	0	71 (8.9)
Changes in hand washing practices	n = 615 (%)	n = 167 (%)	n = 782 (%)
I wash/sanitise my hands more often	561 (91.2)	143 (85.6)	704 (90.0)
I wash/sanitise my hands less often	13 (2.1)	0	13 (1.7)
There is no difference in how often I wash/sanitise my hands	18 (2.9)	23 (13.8)	41 (5.2)
Other, please specify	2 (0.3)	1 (0.6)	3 (0.4)
I don't know			
	6 (1.0)	0	6 (0.8)
Multiple entries	15 (2.4)	0	15 (1.9)
Avoided visit to healthcare facility because of SARS-CoV-2-	n = 594 (%)	n = 161 (%)	n = 755 (%)
Yes	171 (28.8)	60 (37.3)	231 (30.6)

No	353 (59.4)	70 (43.5)	423 (56.0)
Not applicable/had no need to visit a healthcare facility	70 (11.8)	31 (19.3)	101 (13.4)
Would you have a SARS-CoV-2 vaccination?	n = 587 (%)	n = 161 (%)	n = 748 (%)
Yes	482 (82.1)	79 (49.1)	561 (75.0)
No	36 (6.1)	55 (34.2)	91 (12.2)
l don't know	69 (11.8)	27 (16.8)	96 (12.8)

224

225

More frequent hand washing was reported across both countries (90.0%); however, a higher percentage of respondents in South Africa (13.8%) than in India (2.9%) noted no difference in their hand hygiene practices. Overall, 75.0% of all the respondents indicated their willingness to receive vaccination when it becomes available; however, the percentages were higher in India (82.1%) than in South Africa (49.1%). The most common reasons cited for apathy to vaccination were perceptions of rushed vaccine development and the futility of vaccines for what respondents considered a self-limiting flu-like illness.

233

234 Self-efficacy: perceptions of SARS-CoV-2 infection prevention measures

Respondents' perceptions and concerns about their ability to cope with SARS-CoV-2 infection 235 236 prevention measures are presented in Figure 2, given their perceived knowledge and 237 awareness of the pandemic and infection risks. More than half of respondents in each country reported that they have sufficient knowledge of SARS-CoV-2, understood available 238 239 information on the pandemic, would know what to do or questions to ask if they or someone 240 else contracted SARS-CoV-2, and have access to healthcare were they to become ill with SARS-241 CoV-2 infection, and would be able to cope with extended containment measures such as a lockdown. Compared to South Africa, more respondents in India reported concern over 242 infection, its financial implications and associated stigma. On the intent to wear a face mask, 243

8.6% and 26.2% of respondents in India and South Africa reported dissatisfaction with this

245 measure while outdoors, respectively.

Figure 2: Respondents' perceptions of self-efficacy in relation to coping with the
COVID-19 pandemic in South Africa (SA) and India

There was no statistical significance between hand washing and water supply (Table 3), as even those without access to water supply reported that they washed their hands more frequently since the pandemic (p = 0.2168 and p = 0.7970 in India and South Africa, respectively). Water supply showed a mixed relationship with employment as some full-time workers had no access to water. The test highlights a difference between participants in the two countries; p = 0.008 and 0.4471 for India and South Africa, respectively.

256

A. Is hand washing affected by water supply?						
	In	dia	South Africa			
Hand wash frequency	Yes	No	Yes	No		
Wash more	476	79	140	3		
Wash less	13	0	0	0		
No change	15	2	22	1		
Other	2	0	1	0		
Don't know	5	1	0	0		
Multiple	10	5	0	0		
p-value	0.2	168	0.7	' 97		

257 **Table 3** Relationships between selected variables

B. Is water supply affected by employment?						
	India		South	Africa		
Employment Status	Yes	No	Yes	No		
Student	124	9	5	0		
Part time	27	8	11	0		
Full time	217	29	62	0		
Self-employed	40	7	47	3		
Unemployed	101	20	12	1		
Retired	18	8	19	0		
Other	8	2	1	0		

La	id off	4	4	5		0
p-	value	0.0	008026	Í	0.4471	
C. Is avoidance	of health	care facilit	ies because of fea	ar of COVIE	0-19 contrad	ction
influenced by	/ age?					
		Ind	ia		South Africa	1
Age	Yes	No	N/A	Yes	No	N/A
<20	11	15	11	2	1	1
20-29	83	147	42	4	4	2
30-39	28	81	9	7	9	4
40-49	24	49	4	21	18	12
50-59	11	31	3	17	19	8
60-69	10	19	1	8	14	3
>=70	2	10	0	1	5	1
p-value		0.001	451		0.9008	

D. Is avoidance of health care facilities because of fear of COVID-19 contraction influenced by employment?							
		India			South Africa		
Employment Status	Yes	No	N/A	Yes	No	N/A	
Student	37	57	27	2	1	1	
Part time	12	20	1	5	3	3	
Full time	57	137	27	25	21	11	
Self-employed	11	28	2	10	26	10	
Unemployed	31	79	5	5	6	1	
Retired	9	17	0	8	7	2	
Other	5	3	1	0	1	0	
Laid off	1	4	3	0	2	2	
p-value		0.0002084			0.4076		

Our results show that some respondents avoided healthcare facilities during this pandemic. Some participants in this study, particularly in India, reported avoiding healthcare facilities because of a fear of contracting the COVID-19 virus; this was affected by employment status, more in India (p = 0.0002) than in South Africa (p = 0.4076).

267 DISCUSSION

This study provides insight into the public's awareness and perspectives of the SARS-CoV-2 infection and risks in two middle-income countries hard hit by the pandemic [6]. The aim was to gain some understanding of the knowledge and views about the pandemic, particularly when considering the expected roles that the public have in this pandemic regarding social distancing and infection prevention through hand hygiene, mask use and vaccination uptake.

273 At the time of the study, these two countries were at different phases of the pandemic infection curves with no viable vaccines available. Although these data are somewhat dated, 274 these findings add to the body of knowledge on the public's perceptions of the pandemic. 275 Also, how a better understanding of this information can be leveraged for improved infection 276 277 prevention and behavioural interventions and promotions for this and the future infectious 278 disease pandemics. Such knowledge will be helpful in infectious disease pandemic control and mitigation, including in the ongoing COVID-19 pandemic. The insight from this study can assist 279 with measures to address continued vaccine hesitancy and inequity when many countries are 280 dealing with a fourth or subsequent infection wave. 281

From the onset of the pandemic, efforts have been communicated to inform the public of 282 infection risks and required containment/mitigation measures. The need for public 283 284 engagement and hygiene intervention, behaviour change, and consideration of socio-cultural aspects in public awareness initiatives in India and South Africa has been noted in the 285 286 literature [10-14]. The volume of news media dedicated to the pandemic may also have served to provide education and awareness among the public. Conversely, it may have fuelled 287 confusion and panic, particularly on the diverse online channels where unbridled and 288 unverified evidence and opinions compete for attention with information from local and 289 global health authorities. 290

Survey respondents demonstrated awareness of the pandemic, with most identifying the primary routes of transmission, incubation period, symptoms of infection, and recommended measures for infection prevention and management of mild conditions, including the reason for and duration of isolation. Information on the pandemic was generally gained from traditional and social media, family and friends, and government websites. Respondents' reliance on general and social media as sources of pandemic-related information highlights the role played by the media in pandemic containment and mitigation.

298 The information landscape has changed extensively in the last three decades, prompting the 299 need to address not only the SARS-CoV-2 pandemic but also its related infodemic [15]. While 300 the main aspects of an infodemic refer to inaccurate and misleading information shared 301 through digital and physical environments during disease outbreaks, disinformation refers to 302 the deliberate spread of false information. In this pandemic, we are increasingly witnessing a 303 growing infodemic driven by misinformation, including a worrying trend in the escalation of disinformation through traditional and social/digital media [16-18]. The role of the media, 304 traditional and digital alike, in framing and rapidly disseminating information is evident in this 305 306 pandemic, particularly when related to influencing behaviours and empowering individuals with the accurate information to make informed decisions regarding IPC [15, 19-21]. 307

Family and friends were noted as sources of SARS-CoV-2 information by respondents in the survey. Word of mouth presented face-to-face or through various communication channels within families and among friends, though not specifically a media source, is an essential source of information. It is also a key route for spreading misinformation, mainly because of the trust between the source and the recipient. Thus, the prominence of influencers (in the community and on digital platforms alike) in disseminating pandemic-related information is highlighted.

The findings of this study underscore the importance of various media as sources of 315 information for informed decision-making among the public. It also draws attention to the 316 relevance of social media, and family and friends, as sources of pandemic-related information 317 for the public. Given the infodemic that has trailed the SARS-CoV-2 pandemic on all media 318 [21, 22], there is a need for evidence-informed and timely communication in continually 319 320 addressing pandemic-related misinformation and disinformation. Infodemic management is multifaceted, requiring different disciplines to address it. Beyond communication, factors 321 322 influencing an individual's behaviours may relate to external pressures, including the 323 economy, politics, education, health literacy and religious or cultural beliefs.

Some respondents in this study considered SARS-CoV-2 to be food- or water-borne. Such beliefs may impact infection prevention measures; while there has been research into transmission by these routes [23, 24], they have not been noted as primary transmission routes for the viral infection. Droplet and airborne transmission have been noted as some primary transmission routes, with the use of face masks a significant intervention in reducing the spread of the infection [25, 26].

Across both countries, some respondents expressed somewhat reluctance to mask-wearing, despite their concern about contracting the infection, which may be related to the stigma or discomfort of masks. Stigma, known to influence/compromise infection prevention behaviours [27, 28], needs to be addressed, locally and globally, not only for the current pandemic but also for future ones, and improved adherence to optimised infection prevention prevention prevention prevention prevention

Among other options to reduce infection risk, hand hygiene has been prioritised in public health messages for pandemic mitigation [29]. Access to clean water is critical for hand hygiene and is among the tools to address and mitigate the impact of the pandemic, as

highlighted in the literature [29, 30]. While water supply did not affect hand hygiene frequency among respondents, it highlighted a difference between study participants in the two countries. Infection prevention measures such as hand hygiene and physical distancing may pose a challenge in some LMIC (India and South Africa are examples), especially in underresourced sections of rural areas or densely populated urban settings [29, 30].

344 Isolation and guarantine of infected and exposed individuals are underlying measures for 345 infectious disease control, though this may prove challenging. Responses to SARS-CoV-2related isolation/quarantine duration reflect respondents' perceptions of SARS-CoV-2 346 347 incubation. While there was an initial consensus on a 14-day isolation/quarantine period for infected/affected individuals, there have been shifts and debates on the optimum incubation 348 349 period of the virus, hence, the duration of isolation and guarantine measures [31]. 350 Respondents' responses reflected this, more so in India, where discussions about extended 351 isolation periods have been reported [32].

Lockdown measures instituted in various parts of the world following the spread of SARS-CoV-352 353 2 served as another infectious disease mitigation strategy. With the rise of infection transmission and the attendant lockdown measures, it was expected that individuals would 354 have avoided visiting healthcare facilities. Some participants in this study, particularly in India, 355 356 reported avoiding healthcare facilities because of a fear of contracting the COVID-19 virus; 357 this was influenced by employment status, more in India than in South Africa. Employed participants may be more likely motivated to maintain good health or hesitant to confirm 358 illness, for fear of losing money or work, resulting in fewer visits to healthcare facilities, than 359 those unemployed. While lockdown measures can reduce patient presentation to healthcare 360 facilities [33, 34], such a decline in presentation may also be associated with later 361 presentations with more severe consequences. Initiatives are required to address gaps in 362

patient care necessitated by public health promotion strategies such as lockdowns in this and
 future pandemics.

Across the two countries, attitudes to the vaccination were positive. However, the country analysis showed this was driven by higher vaccine acceptance in India, with respondents in South Africa more cautious regarding COVID-19 vaccination. Reasons cited for hesitancy or a negative attitude to SARS-CoV-2 vaccination were related to mistrust in the vaccine development process and the futility of vaccines for what respondents considered a selflimiting flu-like illness.

371 This survey was, however, conducted before SARS-CoV-2 vaccines were available. Hesitancy towards the SARS-CoV-2 vaccine had been noted earlier in the pandemic, fuelled by infodemic 372 on communication channels and the public's belief in SARS-CoV-2-related conspiracies [35, 373 36]. The notion that the pandemic has been grossly exaggerated and reported, with 374 unnecessary financial and other stresses on populations, was expressed by some participants 375 who provided additional free text information. As the pandemic evolves, research to better 376 377 understand infection and vaccine-related concerns among the general population is needed 378 to support targeted and contextually appropriate strategies promoting vaccine uptake and optimised infection prevention behaviours. 379

Among individuals with opposing opinions about vaccination, using social science methods to study underlying reasons and contexts for their views, along with highlighting the individual rather than the collective advantages of vaccination, may provide helpful and relatable insight [36, 37]. This could be particularly important when considered in light of recent research and noted factors that may influence vaccine perception and uptake [38-40]. More recent research has provided insight into dealing with vaccine-hesitancy as well as the challenges associated with anti-vaxxers [41]. Public health campaigns and vaccination promotions should

therefore understand and leverage social listening techniques to comprehend public perceptions concerning communication gaps. A similar method of social listening should be developed for community and traditional settings to understand why various beliefs and behaviours related to COVID-19 emerged.

391

392 STRENGTHS AND LIMITATIONS

393 Our study provides unique insights into the public's attitudes and practices across two LMIC 394 during the early stages of this pandemic. The findings are subject to some limitations, which 395 should be considered in its interpretation.

First, being a cross-sectional study, the relevance of the findings may change over time and 396 with interventions, especially as subsequent waves of COVID-19 have been reported. Second, 397 398 the online distribution of the survey and the limited paper version may have limited its reach, 399 particularly under-representing individuals from diverse socio-economic levels. Third, data collection across both sites did not rely on the same methods, given the COVID-19 restrictions 400 at the time of data collection, which likely influenced the sample sizes across the sites. Sample 401 size may also have been influenced by survey fatigue, challenges with Internet access in LMIC, 402 and other limitations associated with accessing and participating in the survey at the time of 403 the survey roll-out. 404

Survey respondents are therefore not representative of the public in either of the two countries, limiting the generalizability of findings. In addition, this survey was conducted between September and December 2020, when both countries were at different phases of the SARS-CoV-2 pandemic. The differences in experiences across the countries may have influenced the responses provided.

Nevertheless, this paper fills a gap in the knowledge, awareness and attitudes of the public in 410 India and South Africa towards IPC practices in the context of COVID-19 within the first year 411 of the pandemic. It will be beneficial for charting public understanding and perception of the 412 COVID-19 pandemic and provide informative data that can be employed for public 413 engagement in other infectious disease control and mitigation across both sites and similar 414 contexts. While this research presents the data for each country separately, it is not its 415 intention to make any statistical comparisons between participants in the two countries. 416 417 Despite that, the individual test on how employment affects water supply and the avoidance of healthcare settings during lockdown provided some insight on differences between 418 participants in the two countries. Thus, the need for pandemic mitigation efforts to consider 419 differences in context and subjects for the delivery of context-specific and appropriate 420 interventions is highlighted. 421

422

423

424 CONCLUSIONS

This study presents socio-economic and demographic data, which may influence public 425 awareness and behaviour and further be explored in pandemic mitigation initiatives among 426 the public in both countries. Survey respondents correctly identified public health promotion 427 measures for SARS-CoV-2. Reported disinclination to mask-wearing and reported hesitancy 428 for the uptake of SARS-CoV-2 vaccination highlight gaps that can be addressed for improved 429 pandemic mitigation efforts. Further research to explore the outlook towards mask use and 430 vaccination across both countries can provide more insight on factors influencing infection 431 432 prevention and vaccine apathy. Vaccination campaigns should consider robust public 433 engagement and more targeted communication strategies using tactics like social listening,

434	with multimodal,	participatory	online and	offline initiatives	to address	the infodemic that

- 435 drives public concerns. Furthermore, this can contribute to developing a better understanding
- 436 of the driving force behind vaccine hesitancy among different populations.
- 437

438 Acknowledgements

- 439 The authors express appreciation to all survey participants and members of the public who
- 440 participated in the review of or provided feedback on the survey tool, and to Ms Jean Fourie
- 441 for review and editing of the manuscript.

442

443 Author contributions

OM conceptualised and wrote the initial protocol for the study, with additional input and revision from CB, VC, HL, RA, SSingh and overall oversight by EC and MM. OM, SSurendran and EC coordinated the data collection with input from NZ, SSurendran, VN, and FE contributed to data capturing; OM, FE and ES contributed to the data analysis. OM wrote the first draft of the manuscript, with input from SSurendran and oversight from EC and MM. All authors contributed to subsequent revisions and approval of the final draft.

450

451 Funding sources

- 452 The work was supported by the Economic and Social Research Council (ESRC) as part of the
- 453 Antimicrobial Cross Council Initiative supported by the seven UK research councils, the
- 454 Global Challenges Research Fund (GCRF) as part of the ASPIRES project
- 455 (https://www.imperial.ac.uk/arc/aspires/), the National Institute for Health Research, UK
- 456 Department of Health [HPRU-2012-10047] in partnership with Public Health England and

- 457 the National Research Foundation of South Africa (Grant Number: 129755). The funders did
- 458 not have any role in the study design and conduct, review or approval of the manuscript, or
- the decision to submit the manuscript for publication.
- 460

461 **Declarations**

- 462 Ethics approval and consent to participate
- 463 The study was approved by the relevant human research ethics committees at the Amrita
- 464 Institute of Health Sciences, Kerala, India (Ref: IRB-AIMS-2020-232) and the University of
- 465 Cape Town, South Africa (Ref: 311/2020).

466

467 **Competing Interests**

468 The authors declare they have no competing interests.

469

470 471

472 **Patient and public involvement**

- 473 A patient advocate and public engagement specialist/civil society champion was involved in
- the design of the study material and also contributed as an author. Members of the public
- 475 participated in the review of the survey tool and provided feedback for its modification. For
- 476 the online and paper versions of the survey, consent was indicated by the participant ticking
- 477 the relevant box for consent on the survey form.

478

480 **REFERENCES**

- World Health Organization. COVID- 19 Strategy Up Date. 2020. Available: https://www.who.int/docs/default-source/coronaviruse/covid-strategy-update-14april2020.pdf [accessed 17 August 2020].
- Woke FI. Communicating COVID-19 prevention health messages: a case study of
 South Africa. WebMed Central. Published online 2020:11(9): WMC005633. Available:
 https://www.webmedcentral.com/wmcpdf/Article_WMC005633.pdf [accessed 8
 August 2021].
- 489 3. Gilmore B, Ndejjo R, Tchetchia A, de Claro V, Mago E, Diallo AA, et al. Community
 490 engagement for COVID-19 prevention and control: a rapid evidence synthesis. *BMJ*491 *Glob Health* 2020;5(10):1-11. doi:10.1136/bmjgh-2020-003188
- 4. Abdullahi L, Onyango JJ, Mukiira C, Wamicwe J, Githiomi R, Kariuki D, et al. Community
 interventions in low—and middle-income countries to inform COVID-19 control
 implementation decisions in Kenya: a rapid systematic review. *PLoS One*. 2020;15(12
 December):1-29. doi:10.1371/journal.pone.0242403
- 496 5. World Bank. World Bank Country and Lending Groups World Bank Data Help Desk.
 497 World Bank. Published online 2019:1-8. Available:
 498 <u>https://datahelpdesk.worldbank.org/knowledgebase/articles/906519-world-bank-</u>
 499 country-and-lending-groups%0A [accessed 21 June 2021].
- World Health Organization (WHO). COVID-19 Weekly Epidemiological Update 54.
 2021 August 24. Available: <u>https://www.who.int/publications/m/item/weekly-</u>
 epidemiological-update-on-covid-19---24-august-2021 [accessed 29 August 2021].
- Veepanattu P, Singh S, Mendelson M, Nampoothiri V, Edathadatil F, Surendran S, et al.
 Building resilient and responsive research collaborations to tackle antimicrobial
 resistance—lessons learnt from India, South Africa, and UK. Int J Infect Dis.
 2020;100(P278-282). doi: <u>https://doi.org/10.1016/j.ijid.2020.08.057</u>
- Singh S, Mendelson M, Surendran S, Bonaconsa C, Mbamalu O, Nampoothiri V, et al.
 Investigating infection management and antimicrobial stewardship in surgery: a
 qualitative study from India and South Africa. *Clin Microbiol Infect*. Published online
 2021:1-27. doi:10.1016/j.cmi.2020.12.013
- Von Elm E, Altman DG, Egger M, Pocock SJ, Gøtzsche PC, Vandenbroucke JP; STROBE
 Initiative. The Strengthening the Reporting of Observational Studies in Epidemiology
 (STROBE) statement: guidelines for reporting observational studies. *J Clin Epidemiol*.
 2008;61(4):344-349. doi: 10.1016/j.jclinepi.2007.11.008
- 51510.Bhatia R. Public engagement is key for containing COVID-19 pandemic. Indian J Med516Res. 2020;151(2):118-120. Available: http://dx.doi.org/10.4103/ijmr.IJMR_780_20
- 517 11. Fedorowicz M, Arena O, Burrowes K. Community Engagement During The COVID-19
 518 Pandemic And Beyond: A Guide For Community-Based Organizations. 2020
 519 (September):1-33. Available:
- 520https://www.urban.org/research/publication/community-engagement-during-covid-52119-pandemic-and-beyond/view/full report[accessed 8 August 2020].
- 522 12. Department of Health (Republic of South Africa). An analysis of social behavioral

- change and the impact on social interactions. SAcoronavirus.co.za. Published online 523 2020a:1-12. Available: https://sacoronavirus.co.za/2020/08/20/an-analysis-of-social-524 behavioral-change-and-the-impact-on-social-interactions/ 525
- Malik A, Khan LM, Quan-Haase A. Public health agencies outreach through Instagram 526 13. during COVID-19 pandemic: crisis and emergency risk communication perspective. Int 527 J Disaster Risk Reduct. 2021;61, 102346. Available: 528
- 529 https://ir.lib.uwo.ca/cgi/viewcontent.cgi?article=1368&context=fimspub
- 14. Department of Health (Republic of South Africa). COVID-19 national public hygiene 530 strategy and implementation plan. 2020b. Available: 531 https://www.knowledgehub.org.za/system/files/elibdownloads/2020-04/covid-532 19%20national%20public%20hygiene%20strategy%20and%20implementation%20pla 533 n%281%29.pdf [accessed 8 August 2020]. 534
- 535 15. Lep Ž, Babnik K, Hacin Beyazoglu K. Emotional responses and self-protective behavior 536 within days of the COVID-19 outbreak: the promoting role of information credibility. Front Psychol. 2020;11(July):1-8. doi:10.3389/fpsyg.2020.01846 537
- Parikh PA, Shah B V, Phatak AG, Vadnerkar AC, Uttekar S, Thacker N, et al. COVID-19 538 16. pandemic: knowledge and perceptions of the public and healthcare professionals. 539 Cureus. 2020;12(5). doi:10.7759/cureus.8144 540
- 541 17. Wasserman H, Madrid-Morales D. Social Media Users In Kenya And South Africa Trust Science, But Still Share COVID-19 Hoaxes. The Conversation, 6 April 2021. Available: 542 https://theconversation.com/social-media-users-in-kenya-and-south-africa-trust-543 science-but-still-share-covid-19-hoaxes-157894 [accessed 9 June 2021]. 544
- World Health Organization. Social Media & COVID-19: A Global Study of Digital Crisis 545 18. Interaction among Gen Z and Millenials. 26 March 2021. https://www.who.int/news-546 room/feature-stories/detail/social-media-covid-19-a-global-study-of-digital-crisis-547 interaction-among-gen-z-and-millennials [accessed 8 August 2020] 548
- 19. Tarakini G, Mwedzi T, Manyuchi T, Tarakini T. The role of media during COVID-19 global 549 outbreak: а conservation perspective. Trop Conserv Sci. 2021;14. 550 doi:10.1177/19400829211008088 551
- 20. Parvin GA, Ahsan R, Rahman MH, Abedin A. Novel coronavirus (COVID-19) pandemic: 552 the role of printing media in Asian countries. Front Commun. 2020;5(March):1-20. 553 doi:10.3389/fcomm.2020.557593 554
- 21. Dhanani LY, Franz B. The role of news consumption and trust in public health leadership 555 in shaping COVID-19 knowledge and prejudice. Front Psychol. 2020;11(October). 556 doi:10.3389/fpsyg.2020.560828 557
- 558 22. Loomba S, de Figueiredo A, Piatek SJ, de Graaf K, Larson HJ. Measuring the impact of 559 COVID-19 vaccine misinformation on vaccination intent in the UK and USA. Nat Hum 560 Behav. 2021;5(3):337-348. doi:10.1038/s41562-021-01056-1
- Ceniti C, Tilocca B, Britti D, Santoro A, Costanzo N. Food safety concerns in "COVID-19 23. 561 Era." Microbiol Res (Pavia). 2021;12(1):53-68. doi:10.3390/microbiolres12010006 562
- La Rosa G, Bonadonna L, Lucentini L, Kenmoe S, Suffredini E. Coronavirus in water 563 24. environments: Occurrence, persistence and concentration methods - A scoping review. 564 Water Res. 2020;179:115899. doi:10.1016/j.watres.2020.115899 565

- Morawska L, Milton DK. It is time to address airborne transmission of coronavirus
 disease 2019 (COVID-19). *Clin Infect Dis*. 2020;71(9):2311-2313.
 doi:10.1093/cid/ciaa939
- 56926.The Lancet Respiratory Medicine. COVID-19 transmission—up in the air. Lancet Respir570Med. 2020;8(12):1159. doi:10.1016/S2213-2600(20)30514-2
- 57127.Bhanot D, Singh T, Verma SK, Sharad S. Stigma and discrimination during COVID-19572pandemic. Front Public Health. 2021;8:5770188. doi:10.3389/fpubh.2020.577018
- 573 28. Turner-Musa J, Ajayi O, Kemp L. Examining social determinants of health, stigma, and
 574 COVID-19 disparities. *Healthcare* (Basel) 2020;8(2):168. doi:
 575 10.3390/healthcare8020168
- 57629.Alzyood M, Jackson D, Aveyard H, Brooke J. COVID-19 reinforces the importance of577handwashing. J Clin Nurs. 2020;29(15-16):2760-2761. doi:10.1111/jocn.15313
- 578 30. Freeman MC, Caruso BA. Comment on "Global access to handwashing: implications for
 579 COVID-19 control in low-income countries". *Environ Health Perspect*. 2020;128(9):1-2.
 580 doi:10.1289/EHP7852
- 58131.Bikbov B, Bikbov A. Maximum incubation period for COVID-19 infection: do we need to582rethink the 14-day quarantine policy? *Travel Med Infect Dis.* 2020;(January):2020-5832022. doi:10.1016/j.tmaid.2021.101976
- Li ZY, Zhang Y, Peng LQ, Gao RR, Jing JR, Wang JL, et al. Demand for longer quarantine
 period among common and uncommon COVID-19 infections: A scoping review. *Infect Dis Poverty*. 2021;10(1):1-9. doi:10.1186/s40249-021-00847-y
- Jain R, Dupas P. *The Effects of India's COVID-19 Lockdown on Critical Non-COVID Health Care and Outcomes.* Working Paper Series on Health and Demographic Change in the
 Asia-Pacific. 23 September 2020. Asia Health Policy Program working paper #60.
 Available: <u>https://fsi-live.s3.us-west-1.amazonaws.com/s3fs-public/ahpp wp 60.pdf</u>
 [accessed 10 June 2021].
- Burger R, Day C, Deghaye N, Nkonki L, Rensburg R, Smith A, et al. Examining the 592 34. Unintended Consequences of the COVID-19 Pandemic on Public Sector Health Facility 593 Visits: The First 150 Days. 2020. Available: https://cramsurvey.org/wp-594 595 content/uploads/2020/12/16.-Examining-the-unintended-consequences-of-the-596 COVID-19-pandemic-on-public-sector-health-facility-visits-The-first-150-days-2.pdf [accessed 10 June 2021]. 597
- 598 35. Kanozia R, Arya R. "Fake news", religion, and COVID-19 vaccine hesitancy in India,
 599 Pakistan, and Bangladesh. *Media Asia*. 2021;0(0):1-9.
 600 doi:10.1080/01296612.2021.1921963
- 60136.Schwarzinger M, Luchini S. Addressing COVID-19 vaccine hesitancy: is official602communication the key? Lancet Public Heal. 2021;6(6):e353-e354. doi:10.1016/s2468-6032667(21)00108-0
- Freeman D. COVID vaccine hesitancy: spell out the personal rather than collective
 benefits to persuade people new research. *The Conversation* (13 May 2021).
 Available: <u>https://theconversation.com/covid-vaccine-hesitancy-spell-out-the-</u>
 <u>personal-rather-than-collective-benefits-to-persuade-people-new-research-160824</u>
 [accessed 10 June 2021].

Barthasarathi A, Puvvada RK, Shankar M, Siddaiah JB, Ganguly K, Upadhyay S et al.
Willingness to accept the COVID-19 vaccine and related factors among Indian adults: a
cross-sectional study. Vaccines. 2022;10(7): doi: <u>10.3390/vaccines10071095</u>

- 412 39. Lazarus JV, Wyka K, White TM, Picchio CA, Rabin K, Ratzan SC et al. Revisiting COVID413 19 vaccine hesitancy around the world using data from 23 countries in 2021. *Nature*414 *Commun.* 2022:13, 3801. <u>https://doi.org/10.1038/s41467-022-31441-x</u>
- 40. Dzinamarira T, Nachipo B, Phiri B, Musuka G. COVID-19 vaccine roll-out in South Africa
 and Zimbabwe: urgent need to address community preparedness, fears and hesitancy.
 Vaccines. 2021:9(3). <u>https://doi.org/10.3390/vaccines9030250</u>
- Hoare J, Mendelson M, Frenkel L. COVID-19 vaccine hesitancy and anti-vaxxers –
 supporting healthcare workers to navigate the unvaccinated: reflections from clinical
 practice. SAMJ. 2022:112(1). <u>http://dx.doi.org/10.7196/SAMJ.2022.v112i1.16208</u>
- 621
- 622
- 623

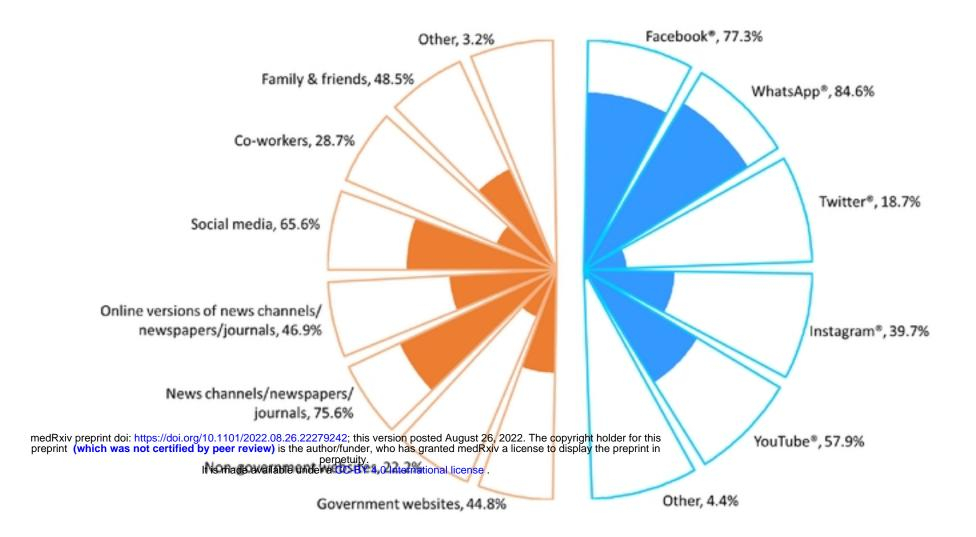


Figure 1a Respondents' sources of SARS-CoV-2 information (traditional and social media) in India (n=652)

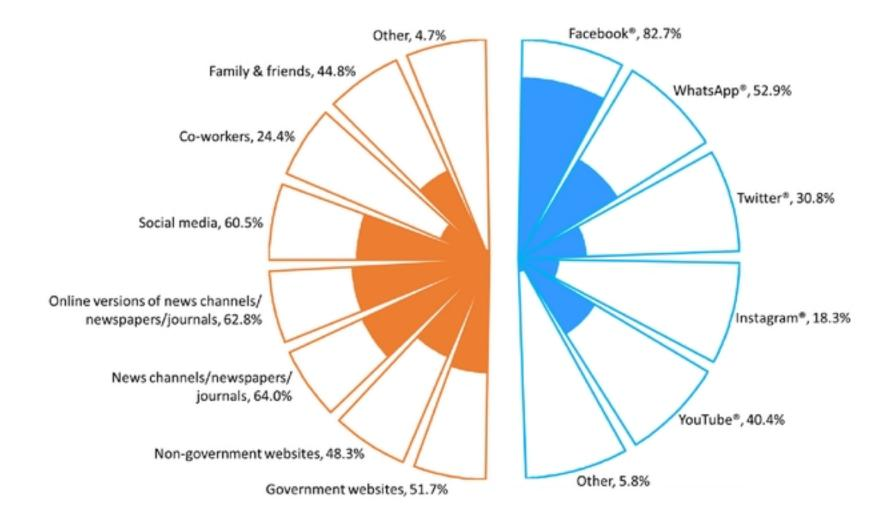
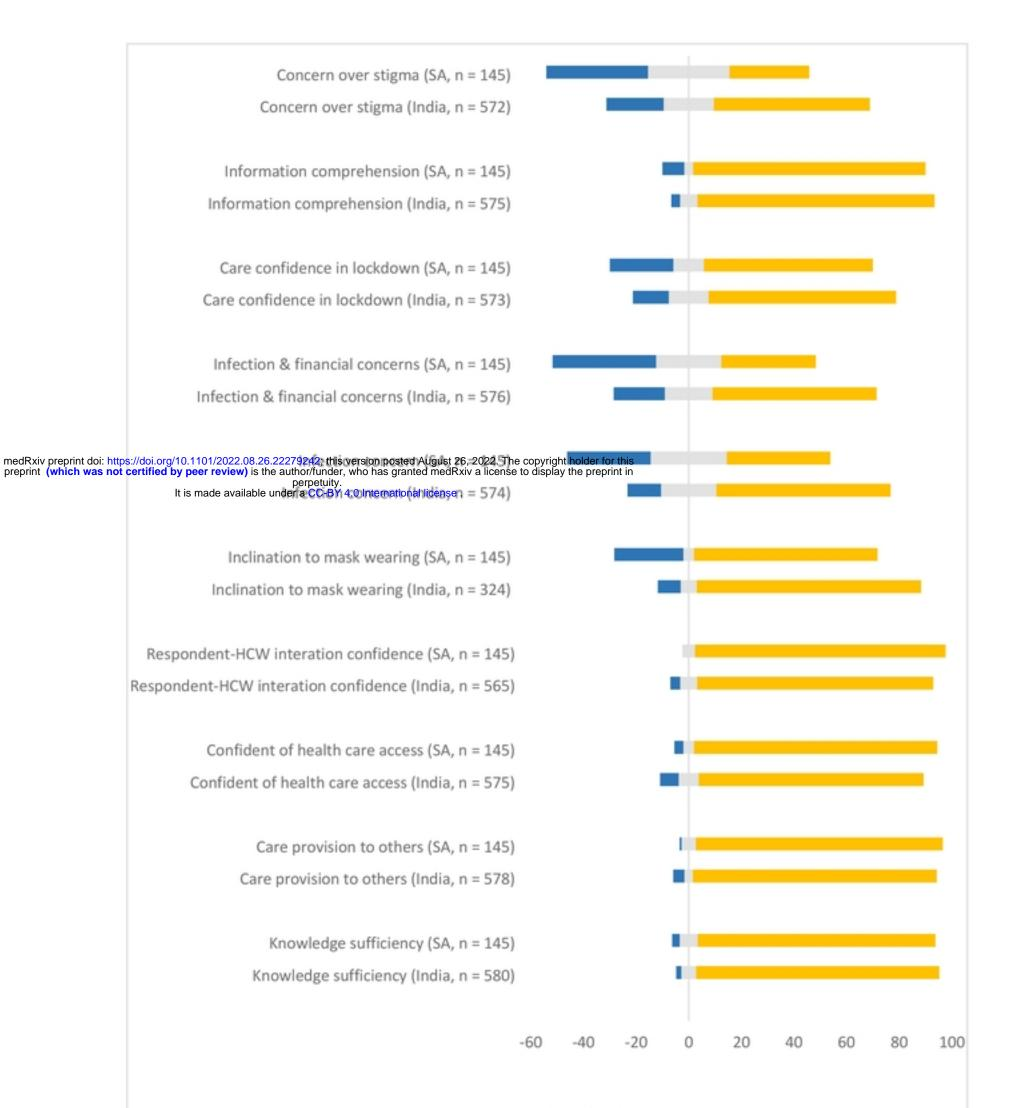


Figure 1b Respondents' sources of SARS-CoV-2 information (traditional and social media) in South Africa (n=172)

Figures 1a and 1b



Disagree	Neutral	Agree

Figure 2 Respondents' perceptions of self-efficacy in relation to coping with the COVID-19 pandemic in South Africa (SA) and India

Figure 2